

Phone: 608-266-2112 Web: http://dsps.wi.gov Email: dsps@wisconsin.gov

Scott Walker, Governor Eric Esser, Acting Secretary

SPS 390 Pool Code Advisory Committee Room 121C, 1400 East Washington Avenue, Madison Contact: Greg DiMiceli (608) 266-2112 January 31, 2017

9:00 A.M.

The following agenda describes the issues that the committee plans to consider at the meeting. At the time of the meeting, items may be removed from the agenda. Please consult the meeting minutes for a record of the actions of the committee.

AGENDA

OPEN SESSION - CALL TO ORDER - ROLL CALL

- A. Adoption of Agenda (1)
- **B.** Approval of Minutes
 - 1. November 1, 2016 (2-3)
- C. Department Updates
 - 1. Committee and Staff Introductions
 - 2. Future Committee Meeting Dates
- D. Legislative and Administrative Rule Matters Discussion and Consideration (4-39)
 - 1. Continue Review of Pool Code Recommendations (4-13)

Department Pool Code Recommendations

Committee Pool Code Recommendations

 Discuss and Consider Proposed Changes to SPS 390 and 390 Appendix – Public Swimming Pools and Water Attractions including: (14-39)

Subchapter I – Administration

Subchapter II – The Design of Public Swimming Pool and Water Attractions

Subchapter III - Wading Pools, Whirlpools, Interactive Play Attractions and Cold Soak

Pools – Special Requirements

Subchapter IV – Play Features and Slides

Subchapter V – Incorporation of Standards

- E. Public Comments
- F. Adjournment

SPS 390 POOLS CODE ADVISORY COMMITTEE MEETING MINUTES November 1, 2016

PRESENT: Thomas Carrico, Jason Hammond (arrived at 12:15 p.m.,) Robert Jelinek, Douglas Voegeli

EXCUSED: Daryl Matzke

STAFF: Sandy Cleveland, Administrative Rules Coordinator; Tom Braun, Section Chief; Glen Jones,

Plumbing Plan Reviewer; Nifty Lynn Dio, Bureau Assistant; and other Department staff

Jason Hammond, Chair, called the meeting to order at 9:00 a.m. A quorum of three (3) members was present.

ADOPTION OF AGENDA

MOTION: Thomas Carrico moved, seconded by Douglas Voegeli, to adopt the agenda as published.

Motion carried unanimously.

APPROVAL OF MINUTES

MOTION: Douglas Voegeli moved, seconded by Thomas Carrico, to approve the minutes of

September 20, 2016 as published. Motion carried unanimously.

LEGISLATIVE AND ADMINISTRATIVE RULE MATTERS – DISCUSSION AND CONSIDERATION

Continue Review of Pool Code Recommendations

MOTION: Thomas Carrico moved, seconded by Douglas Voegeli, to accept the MAHC definition of

Bulkheads. Motion carried unanimously.

MOTION: Thomas Carrico moved, seconded by Douglas Voegeli, to repeal 390.11(5)(c). Motion

carried unanimously.

MOTION: Douglas Voegeli moved, seconded by Thomas Carrico, to table discussion of entrapment

and bulkheads pending receipt of further information from Bulkhead manufacturers and

DSPS staff. Motion carried unanimously.

MOTION: Robert Jelinek moved, seconded by Douglas Voegeli, to Bulkheads shall comply with the

additional provisions: of MAHC section 4.12.7.3-4.12.7.10 with the following

modifications:

BULKHEAD INSTALLATION

Shall only be permitted in pools with a surface area of 2,000 Sq Ft or greater.

4.12.7.3 Placement

The BULKHEAD placement shall <u>minimize</u> interferen<u>ce</u> with the required water circulation in the POOL.

4.12.7.4 Fixed

BULKHEADS shall be fixed to their operational position(s) by a tamper-proof system.

4.12.7.5A Gap

The gap between the BULKHEAD and the POOL wall shall be no greater than 1.5 inches (3.8 cm).

4.12.7.6A Handhold

The BULKHEAD shall be designed to afford an acceptable handhold as required in MAHC 4.5.14.

4.12.7.7 Entrances and Exits

The proper number of entrances/exits to the POOL as required by SPS 390.12 by MAHC 4.5.3 shall be provided when the BULKHEAD is in place.

4.12.7.8 DECK OBSTRUCTION PROTECTION

Protection shall be provided at both ends of the BULKHEAD where it meets the deck as required under SPS 390.13(3).

4.12.7.9A Width

The width of the walkable area (total BULKHEAD width) of a BULKHEAD shall be greater than or equal to three feet.

4.12.7.9.1A Starting Platforms

If starting platforms are installed, the width of the walkable area (total BULKHEAD width) of a BULKHEAD shall be greater than or equal to three feet and nine inches (1.1 m).

4.12.7.9.1.1 Side Mount Style

Starting platforms shall be "side mount" style if BULKHEAD is less than four feet six inches (1.4 m) wide.

4.12.7.10 Bulkhead Travel

The travel of a BULKHEAD shall be in accordance with one of the following:

- 1) Limited such that it cannot encroach on any required clearances of other features, such as diving boards; or
- 2) Designed with modifications incorporated that prevent use of other features when the required clearances have been compromised by the position of the BULKHEAD. Motion carried unanimously.

MOTION:

Douglas Voegeli moved, seconded by Thomas Carrico, to accept the proposed language for Sunning Shelves SPS 390.11(5) replacing proposed section 3 related to color contrasting with SUNNING SHELVES shall have a slip-resistant surface, with a minimum of two inch color contrasting leading horizontal and vertical edges on both the top of horizontal edges and leading vertical edges. Motion carried unanimously.

MOTION:

Robert Jelinek moved, seconded by Jason Hammond, if provided, ladders, Recessed Treads and Stairs leading to a Sunning Shelf shall meet requirements of SPS 390.12 Motion carried unanimously.

ADJOURNMENT

MOTION:

Robert Jelinek moved, seconded by Thomas Carrico, to adjourn the meeting. Motion carried unanimously.

The meeting adjourned at 2:55 p.m.

Pool Code Issues Rev. 10-24-2016

New	Old	Code	Existing	Suggestions/Revisions	Comments	Status
1	1	390.02(1)	APPLICABILITY. This chapter applies to the design and construction of all public swimming pools, water attractions and associated slides, and to the reconstruction or alteration of all public swimming pools, water attractions and associated slides.	Document to the appendix. See document	Alterations defined	Status
2	2	390.02(1)	APPLICABILITY. This chapter applies to the design and construction of all public swimming pools, water attractions and associated slides, and to the reconstruction or alteration of all public swimming pools, water attractions and associated slides.	APPLICABILITY. This chapter applies to the design and construction of all public swimming pools, water attractions and associated slides, and to the reconstruction or alteration of all public swimming pools, water attractions and associated slides. Note: Exclusions include sensory deprivation chambers, inflatable structures and mobile structures	Inflatable structures/Mobile structures Define sensory deprivation & code	
3	3	390.02(4) Note (amended)	Note: Chapter SPS 303 requires the submittal of a petition for variance form (SBD-9890) and a fee, and that an equivalency is established in the petition for variance that meets the intent of the rule	Note: Chapter SPS 303 requires the submittal of a petition for variance form (SBD–9890) and a fee, and that an equivalency is established in the petition for variance that meets the intent of the rule being petitioned. A	On petitions on life safety issue concerns	Accepted 08/23/16

New	Old	Code	Existing	Suggestions/Revisions	Comments	Status
			being petitioned. Form	completed position statement on		
			SBD-9890 is available	the petition for variance from		
			at no charge from the	the department of health		
			department at the Safety and	services may be required where		
			Buildings Division Web site at	applicable. Form SBD-9890 is		
			http://dsps.wi.gov/SB through	available at no charge from the		
			links to forms.	department. SPS 303.02(2)(c)		
4	20	390.03(12)	(12) "Deck" means the	Deck" means the unobstructed	Define deck	
		(amended)	unobstructed walking surface	walking surface immediately	- deck obstructions	
			immediately	adjacent to the pool or water	- deck limits	
			adjacent to the pool or water	attraction discharging to a deck		
			attraction.	drain or perimeter areas.		
5	4	390.03	Not addressed	Pool Spectator: one who looks	Define spectator	Definition
		(new)		on or watches a swimming pool		accepted
				competition from a designated		08/23/2016
				area or bleacher.		
6	6	390.10(1)(c)	(b) Pool slides, drop slides and	390.10(1)(c) Pools and water	Puncture abrasions	Motioned
		(new)	waterslides shall be so designed	attractions shall be so designed		08/23/2016
			that parts with external surfaces	that external surfaces that may		
		Re:	that may come in contact with a	come in contact with a pool		
		390.31(2)(b)	person using the slide are	patrons are assembled, arranged		
			assembled, arranged and	and finished so that they are		
			finished so that	smooth and continuous with		
			they are smooth and continuous	and will not cut, pinch, puncture		
			with and will not cut, pinch,	or cause an abrasion to any		
			puncture	person.		
			or cause an abrasion to any			
			person.			
7	7	390.10(1)(d)	Not addressed	390.10(1)(d) Pool patrons shall	Prevent head trauma	Accepted
		(new)		be protected from head trauma		08/23/2016
		Re:		on decks to 80 inches above		
		390.31(2)(b)		finished floor.		
8	8	390.10(11)	(10) VANISHING EDGES. A	(10) VANISHING EDGES. A	Vanishing edge catch	Accepted
		(amended)	single vanishing edge basin	single vanishing edge basin	The catch ledge in the appendix	08/23/2016
			wall occupying a maximum of	wall occupying a maximum of	need to be revised.	

New	Old	Code	Existing	Suggestions/Revisions	Comments	Status
			50% of the basin perimeter	50% of the basin perimeter may		
			may be included within a water	be included within a water		
			attraction when all of the	attraction when all of the		
			following are included in the	following are included in the		
			design:	design:		
			(a) The vanishing edge is	(a) The vanishing edge is		
			located adjacent to water that is	located adjacent to water that is		
			at least 5 feet deep.	at least 5 feet deep.		
			(b) A catch ledge, a minimum	(b) A catch ledge, a minimum		
			of 3 feet in width or equivalent	of 3 feet in width or equivalent		
			protection, is included on the	protection, is included on the		
			dry side of the basin wall.	dry side of the basin wall.		
			(c) The catch ledge shall be	(c) The catch ledge shall be		
			located outside of the basin	located outside of the basin		
			within	within 3 feet 6 inches vertically		
			3 feet vertically from the top of	from the top of the basin wall.		
			the basin wall.	(d) The catch ledge shall be		
			(d) The catch ledge shall be	designed to prevent a patron		
			designed to prevent a patron	from rolling off the catch ledge.		
			from rolling off the catch ledge.	(e) The catch ledge surface shall		
			(e) The catch ledge surface	be constructed of materials that		
			shall be constructed of	will not cause injury from		
			materials that will not cause	abrasions or lacerations.		
			injury from abrasions or			
			lacerations.			
			Note: See			
9	11	390.11	Not addressed	Vinyl liners are to conform to	Vinyl liners	Accepted
				the provisions of 390.11		08/23/2016
10	12	390.11(5)	Not addressed	Elevated pool walls. 1. The	Elevated pool walls above deck	
				maximum height of an elevated	- line of vision	
				pool wall is 18 inches.	- additional egress	
				2. The maximum width of an	- require stair landing	
				elevated pool wall 18 inches.	- transfer wall	
				3. The international sign of no		
				walking or standing shall be		

New	Old	Code	Existing	Suggestions/Revisions	Comments	Status
				installed on the horizontal top of the elevated wall a maximum of 25 feet apart 4. Pool stairs shall include a minimum top landing of 20 inches.		
11	16	390.11(5)	390.11(5) WALLS AND BULKHEADS. (a) Basin walls. 1. Basin walls shall be vertical. 2. Except for vanishing edge designs, basin walls shall extend above the highest water level at all times during operation.	WALLS AND BULKHEADS. (a) Basin walls. 1. Basin walls shall be vertical. 2. Except for vanishing edge designs, basin walls shall extend above the highest water level at all times during operation. 3. Interior basin walls shall extend above the highest water level 1 inch at all times during operation	A measurement is needed	Accepted 08/23/2016
12	16	390.11(5)(c)	(c) Bulkheads. Bulkheads may be installed only in pools with a department of health services—approved lifeguard staffing plan that addresses supervision of the bulkhead.	Definition adopted but also other provisions from MAC 4.12.7 possibly adopt with modification to be added to 390.11 (5) (c). DHS doesn't approve, so that needs to be changed. Need more information about handrails and depth. Shall comply with the following:	Definition bulkhead Means a moveable partition that physically separates a pool into multiple sections.	Accept MAC definition of bulkhead 11/1/2016 Repealed 390.11(5)(c).
13	15	390.11(5)(b) & (c)	Not addressed	Sunning shelves. 1. The maximum water depth of a sunning shelf is 9 inches. 2. The leading edge of a sunning shelf shall be	Sunning shelves - submersible islands	

New	Old	Code	Existing	Suggestions/Revisions	Comments	Status
				distinguished by a color contrasting with the color of the pool floor. 3. The vertical pool wall of a sunning shelf shall be distinguished by a color contrasting with the color of the pool floor. 4. The water depth of a pool at the interface of a sunning shelf is a minimum 30 inches and a maximum of 42 inches. 5. A sunning shelf shall be adjacent to a deck. 6. Submersible island type sunning decks are prohibited.		
14	9	390.11(11) (new)	Not addressed	Basin compartments. Basins constructed for separate activities and access through bridges, tunnels and openings shall be at least 5 feet wide, illuminated, minimum of 80 inches in height and a minimum water depth of 30 inches and a maximum of 42 inches. Stepping stones for patron passage is prohibited	Connected pools 1 recirc system (walkways, tunnels, stepping "stones", storm enclosures	Tabled 08/23/2016
15	10	390.12	Not addressed	Ramps. 1. Recessed ramps shall not to protrude onto the basin floor. 2. The sidewall edge of all open ramps shall be distinguished by a color contrasting with the color of the ramp and pool	ADA ramps, transfer walls,	Accepted 08/23/2016 Definition motion made 08/23/16

New	Old	Code	Existing	Suggestions/Revisions	Comments	Status
				floor. 3. All ramp corners shall be rounded to a radius of 1/2 inch. 4. Ramps and transfer walls shall conform to ADAG.		
16	17	390.12(3) (new)	Not addressed	Zero depth entry shall be equipped with return outlet served by a surge tank or a trench where the water level is automatically controlled. 1. The trench shall extend to within 3 inches of the pool sidewalls. 2. The grate opening of a zero depth entry shall be ¼ inch or less.	0 depth - trench location - autofill - grate opening size	
17	19	390.12(3)(b) 11 (amended)	11. There shall be at least 3 inches but not more than 6 inches clearance between the pool wall and the handrail.	11. There shall be at least 3 inches but not more than 6 4 inches clearance between the pool wall and the handrail.	Remove/revise	
18	5	390.12(6)(b) (amended)	(b) A minimum unobstructed surface equal to that required for a stair under sub. (5) shall be provided in a swimout.	(b) A minimum unobstructed surface equal to that required for a stair under sub. (3) shall be provided in a swimout.	should be (3) not (5)	Accepted 08/23/2016
19	14	390.13(2)(g) (amended)	(g) Deck areas that do not provide the minimum deck required in pars. (b) to (f) shall be installed so as to permanently prohibit public access from the deck.	(g) Deck areas that do not provide the minimum deck required in pars. (b) to (f) shall be installed so as to permanently prohibit public access from the deck. The international sign of no walking or standing shall be installed on the horizontal top of the wall a	Walls exceeding 18"	

New	Old	Code	Existing	Suggestions/Revisions	Comments	Status
20	22	390.13(2)(h) (amended)	(2) DECKWIDTH. (a) Except as required in pars. (b) to (e), deck shall extend for at least 6 feet from all basins. (g) Deck areas that do not provide the minimum deck required in pars. (b) to (f) shall be installed so as to permanently prohibit public access from the deck.	Suggestions/Revisions maximum of 25 feet apart See Motions 390.13(2)(g) Wet Ddeck areas that do not provide the a minimum deck required in pars. (b) to (f) shall be a maximum of 18 inches and installed so as to permanently prohibit public access from the deck. The areadeck width of 3 feet shall have a warning marker as listed in 390.18(£3) See Motions	Past practice did not allow pools to be greater than 20" from a wall which typically eliminated the use of a round pool in a "square" corner. 390.13(5)(a)3 was previously used to restrict the distance from a wall to a pool to 20". The specific code addresses drainage of areas less than 20", not a distance to a wall. The proposed outdoor whirlpools need to comply with the code reference below, decks with less than the minimum	Status
21	21	200 12/11)		Deck use. Pool decks are	width are to include provisions to permanently prohibit public access. If the width is greater than 20", a deck drain would be required or the deck sloped to drain away from the whirlpool.	
21	21	390.13(11) (new)		limited to pool patron activities.	deck use	
22	23	390.14(13)(c)3	(c) Suction outlets. 1. Suction system flow through main drains shall be designed to accommodate 100 percent of the circulation flow rate in accordance with all of the following:	(c) Suction and gravity outlets. 1. Suction system flow through main drains shall be designed to accommodate 100 percent of the circulation flow rate in accordance with all of the following:	Address gravity drains	

New	Old	Code	Existing	Suggestions/Revisions	Comments	Status
			a. All basins shall be provided	a. All basins shall be provided		
			with a suction outlet in the	with a suction outlet in the		
			lowest point of the basin in the	lowest point of the basin in the		
			floor or the wall.	floor or the wall.		
			Note: For main drains installed	Note: For main drains installed		
			in diving wells, see Table	in diving wells, see Table		
			390.06-1	390.06-1		
			b. Where 2 or more drains	b. Where 2 or more drains		
			connect within the circulation	connect within the circulation		
			system, all drains minus any	system, all drains minus any		
			one in the set shall be designed	one in the set shall be designed		
			to collectively convey 100	to collectively convey 100		
			percent of the circulation flow	percent of the circulation flow		
			rate.	rate.		
			c. The distance between the	c. The distance between the		
			bottom of the suction outlet	bottom of the suction outlet		
			grate and the opening of the	grate and the opening of		
			suction pipe shall equal or	the suction outlet pipe shall		
			exceed at least 1.5 times the	equal or exceed at least 1.5		
			inside diameter of the suction	times the inside diameter of the		
			pipe.	suction pipe.		
			2. Suction outlet grates shall	2. Suction outlet grates shall		
			comply with at least one of the	comply with at least one of the		
			following requirements:	following requirements:		
			a. A single grate having at least	a. A single grate having at least		
			one dimension of length, width,	one dimension of length, width,		
			diagonal or diameter that is at	diagonal or diameter that is at		
			least 36 inches.	least 36 inches.		
			b. Two or more grates of any	b. Two or more grates of any		
			size separated from other	size separated from other		
			suction outlets by at least 3	suction outlets by at least 3 feet.		
			feet.	3. Suction systems shall be		
			3. Suction systems shall be	designed so that the maximum		
			designed so that the maximum	flow rates are not exceeded		
			flow rates are not exceeded	under operating conditions.		

			under operating conditions. 4. Suction grates and covers shall be listed as conforming to	4. Suction Outlet grates and covers shall be listed as		
23	24	390.14(14) (new)	ASME/ANSI A112.19.8. 5. The maximum opening of any suction grate shall prevent the passage of a ½-inch sphere. Not addressed	conforming to ASME/ANSI A112.19.8. 5. The maximum opening of any suction grate shall prevent the passage of a ½-inch sphere. An exterior surge tank or similar device shall not be located within 5 feet of a building or any portion of a building or swimming pool; 10 feet of water service; 2 feet of a lot line and 10 feet of a clearwater cistern. An exterior surge tank or similar device shall not be located within 10 feet of the high water mark of a lake, stream, pond or flowage. Surge tanks shall comply with applicable provisions of SPS 384.25(2), (3), (4), (7)(h), and	Surge tank label w/warning construction connections locations	
	25	390.16(6)(a) 390.17(2)(d)	(6) EQUIPMENT ROOM. (a) An equipment room or equipment enclosure shall be provided to serve all public swimming pools and water attractions.	(8). (6) EQUIPMENT ROOM. (a) An equipment room or equipment enclosure shall be provided to serve all public swimming pools and water attractions. An equipment enclosure shall protect the pool equipment from environmental exposures and patron access. The automatic controller shall	Define enclosure Interlock w/new technology	

New	Old	Code	Existing	Suggestions/Revisions	Comments	Status
			shall be electrically interlocked	be electrically interlocked	Sanitizer (acid, chlorine)	
			with the circulation pump	with the circulation pump		
			control circuit.	control circuit or equipped with		
				a micro-processor that includes		
				a flow meter sensor.		
26	28	390.18(f)		(f) "No walking or standing"	Areas of less than required min	
		(new)		prohibition markers shall	deck need to be marked	
				include the international	See 390.13(2)(h)	
				symbol.		
				(g) "No walking or standing"		
				text and the "No walking or		
				standing" symbol shall be		
				clearly visible and of a		
				contrasting color to that of the		
				marker background.		
27	27	390.18(4)(i)	Not addressed	Interior barriers. Barriers	Define interior barriers	
_,		(new)		intended to restrict pool patron		
		(===)		access shall be permanent. The		
				barrier shall be water resistant		
				and easily cleanable. The		
				barrier shall extend a minimum		
				of 36 inches above the floor		
				with a minimum of		
28	18	390.23	Not addressed	Therapy pools.	Exercise pools	
		(new)		Fiberglass exemptions	Non-therapy	
		(110 11)		1. Handrails may be installed	Hand rails at basin wall	
				within the pool basin used for		
				exercise for elderly and		
				individuals with special needs.		
				2.		
		Floor inlets				
29	NEW	99				
	11211	Future Item –				
		Definition of				
		"Adjacent"				

Chapter SPS 390

DESIGN AND CONSTRUCTION OF PUBLIC SWIMMING POOLS AND WATER ATTRACTIONS

Subchapter I	— Administration	SPS 390.17	Sanitizing equipment.
SPS 390.01	Authority and purpose.	SPS 390.18	Safety features.
SPS 390.02	Application.	SPS 390.19	Toilet room and sanitary facilities.
SPS 390.03	Definitions.	CLL4 TI	T W-di- D-d- W/-i-dd- T-4di- Dl A44di
SPS 390.04			II — Wading Pools, Whirlpools, Interactive Play Attractions
SPS 390.05	Construction.		k Pools — Special Requirements
SPS 390.07	Fines.	SPS 390.20	Wading pools.
		SPS 390.21	Whirlpools and cold soak pools.
	1— The Design of Lubile Swimming Loof and Water Attractions	SPS 390.22	Interactive play attractions.
SPS 390.10	Minimum design requirements.	Subchanter IV	V — Play Features and Slides
SPS 390.11	Basın design.	SPS 390.30	Play features.
SPS 390.12	Entries and exits, stairs, ladders, swimouts and benches.	SPS 390.31	Slides.
SPS 390.13	Deck.	51 5 570.51	Sides.
SPS 390.14	Circulation systems.	Subchapter V	— Incorporation of Standards
SPS 390.16	Mechanical systems.	SPS 390.40	Incorporation of standards by reference.

Note: Chapter HSS 171 as it existed on November 30, 1989 was repealed and a new chapter HSS 171 was created effective December 1, 1989; Chapter HSS 171 was renumbered Chapter ILHR 90, Register, March, 1994, No. 459, eff. 4–1–94; Chapter ILHR 90 was renumbered to be chapter Comm 90 under s. 13.93 (2m) (b) 1., Stats., and corrections made under s. 13.93 (2m) (b) 6. and 7., Register, May, 1998, No. 509. Chapter Comm 90 as it existed on February 28, 2009, was repealed and a new chapter Comm 90 was created effective March 1, 2009. Chapter Comm 90 was renumbered chapter SPS 390 under s. 13.92 (4) (b) 1., Stats., Register December 2011 No. 672.

Note: See ch. DHS 172 for rules relating to safety, maintenance and operation of public swimming pools.

Subchapter I — Administration

SPS 390.01 Authority and purpose. This chapter is promulgated under the authority of ss. 101.02 and 145.26, Stats., to regulate the design and construction, alteration or reconstruction of public swimming pools, water attractions and associated equipment in order to protect the health and safety of the public. History: CR 08–056: cr. Register February 2009 No. 638, eff. 3–1–09.

SPS 390.02 Application. (1) APPLICABILITY. This chapter applies to the design and construction of all public swimming pools, water attractions and associated slides, and to the reconstruction or alteration of all public swimming pools, water attractions and associated slides.

Note: Also refer to administrative rules administered by the department of Health Services, specifically ch. DHS 172, for additional requirements regarding public swimming pools, water attractions and associated slides.

Note: For accessibility information, refer to the final accessibility guidelines for recreational facilities, Federal Register, Vol. 67, No. 170, as published Tuesday September 3, 2002. Requirements relating to swimming pools, wading pools and spas are found under ADAAG 15.8.

- **(2)** RETROACTIVITY. A rule of this chapter does not apply retroactively to public swimming pools, water attractions and associated slides existing prior to the effective date of the rule unless specifically stated in the rule.
- (3) LOCAL ORDINANCES. A county, city, village or town or local board of health may enact ordinances for pools, water attractions and associated slides, provided the standards are not in conflict with this code.
- (4) PETITION FOR VARIANCE. The department shall consider and may grant a variance to a provision of this chapter in accordance with ch. SPS 303.

Note: Chapter SPS 303 requires the submittal of a petition for variance form (SBD–9890) and a fee, and that an equivalency is established in the petition for variance that meets the intent of the rule being petitioned. Form SBD–9890 is available at the Department's Web site at http://dsps.wi.gov through links to Division of Industry Services forms.

History: CR 08–056: cr. Register February 2009 No. 638, eff. 3–1–09; correction in (4) made under s. 13.92 (4) (b) 7., Stats., Register December 2011 No. 672.

SPS 390.03 Definitions. In this chapter:

- (1) "Accessible" means easily and readily exposed for inspection and the replacement of materials or parts with the use of tools.
- (2) "ANSI" means the American National Standards, Institute, Inc.
- **(3)** "Approved" means acceptable to the department based on its determination of conformance with this chapter and good public health practices.
- **(4)** "ASME" means the American Society of Mechanical Engineers.
- **(5)** "Basin" means any vessel constructed of manmade materials and designed to hold water to be used as a public swimming pool or water attraction.
- **(6)** "Bed and breakfast establishment" has the meaning found in s. 254.61 (1), Stats.

Note: Section 254.61 (1), Stats., reads: "Bed and breakfast establishment" means any place of lodging that: (a) Provides 8 or fewer rooms for rent to no more than a total of 20 tourists or transients; (b) Provides no meals other than breakfast and provides the breakfast only to renters of the place; (c) Is the owner's personal residence; (d) Is occupied by the owner at the time of rental; (e) Was originally built and occupied as a single–family residence or, prior to use as a place of lodging, was converted to use and occupied as a single–family residence; and (f) Has had completed, before May 11, 1990, any structural additions to the dimensions of the original structure, including by renovation, except that this limit does not apply to any of the following:

1. A structural addition, including a renovation, made to a structure after May 11, 1990, within the dimensions of the original structure. 2. A structural addition, made to a structure that was originally constructed at least 50 years before an initial or renewal application for a permit under s. 254.64 (1) (b) is made and for which no use other than as a bed and breakfast establishment is proposed.

- (7) "Breakpoint" means the line of separation between the shallow portion and the deep portion of a pool, defined by a sharp change in the slope of the pool bottom.
- **(8)** "Children's slide" means a slide that has a maximum height of 4 feet as measured vertically from the slide entrance to the slide terminus and terminating in less than 24 inches of water.
- **(9)** "Circulation system" means the outlets, inlets, equipment and piping of pools and water attractions designed to circulate water at a predetermined quantity and velocity in order to treat and purify the water, but does not include backwash piping.
- (10) "Common wall" means a partition separating two pools, water attractions or whirlpools, or any combination of the aforementioned.
- (11) "Contrasting color" means a variance from a color of 2 steps or more in value and less than 6.5 in value on the Munsell color—order system.

Note: Contrasting colors may cross hue and chroma lines.

(12) "Deck" means the unobstructed walking surface immediately adjacent to the pool or water attraction.

- (13) "Deep portion" means that portion of a pool having a design water depth greater than 5 feet.
- (14) "Department" means the department of safety and professional services.
- (15) "Drop slide" means a pool slide or water slide where the terminus is 20 inches or more above the water level.
- (16) "Flume" means that part of a slide within which sliding takes place.
- (17) "Interactive play attraction" means a water attraction, including but not limited to manufactured devices using sprayed, jetted or other water sources with a flow rate of more than 50,000 gallons per day or a circulation system with water contacting the users and not incorporating standing or captured water as part of the user activity area.

Note: Splash pads and spray pads are examples of interactive play attractions.

- (18) "NSF" means the National Sanitation Foundation.
- (19) "Open swim" means a period of time when persons, other than those residing in living units associated with the pool or water attraction, are permitted to use the pool or water attraction.
- **(20)** "Owner" or "operator" means a municipality, corporation, company, association, firm, partnership or individual owning, controlling or operating any public swimming pool.
 - (21) "Patron" means a user of the pool.
- **(22)** "Play feature" means a physical object installed in a pool or water attraction that is intended for recreational use.
- **(23)** "Pool" or "public swimming pool" has the meaning found in s. 145.26 (1), Stats. Public swimming pools include all of the following:
- (a) "Cold soak pool" means a public swimming pool containing water colder than 72°F that is commonly used in conjunction with therapy or training.
- (b) "Combination pool" means a public swimming pool used for swimming and diving.
- (c) "Competition pool" means any pool intended for use by accredited competitive aquatic events.

Note: Accredited organizations may include U.S. Swimming, U.S. Diving, National Collegiate Athletic Association, National Federation of State High Schools Association, or Wisconsin Interscholastic Athletic Association.

- (d) "Diving pool" means a public swimming pool used exclusively for diving.
- (e) "Exercise pool" means a public swimming pool of shallow depth usually associated with a health spa and which may or may not have a current.
- (f) "Limited purpose pool" means a public swimming pool used for a purpose not otherwise defined, such as for apparatus swimming, underwater photography training or another special use by the public.
- (g) "Mobile pool" means a public swimming pool constructed on a mobile structure that is capable of being transported from place to place.
- (h) "Therapy pool" means a public swimming pool used exclusively for medically administered therapy.

Note: Note: Medically administered may be demonstrated by showing that a Department licensed therapist is responsible for the pool.

(i) "Wading pool" means a shallow public swimming pool having a maximum depth of 24 inches and intended for children's play.

Note: A zero-depth entry wading pool is an example of a wading pool.

(j) "Whirlpool" means a relatively small public swimming pool that uses high temperature water (greater than 93°F) and that may include a water agitation system. A whirlpool may also be referred to as a spa.

Note: Section 145.26 (1), Stats., reads:

"Public swimming pool" means a fixed or mobile structure, basin, chamber or tank and appurtenant buildings and equipment that serve or are installed for use by the state, a political subdivision of the state, a motel, a hotel, a resort, a camp, a club, an association, a housing development, a school, a religious, charitable or youth organization, an educative or rehabilitative facility or another entity. "Public swimming

- pool" does not mean a fixed or mobile structure, basin, chamber or tank that only serves fewer than 3 individual residences.
- **(24)** "Pool slide" means a slide where the drop from the slide terminus to water is less than 20 inches and the flume carries less than 100 gallons per minute of water.
- (25) "Private guest room" means a room or rooms that provide sleeping accommodation offered for pay to tourists or transients.
- (26) "Reconstructed or altered pool" means a pool construction project where replacement of or modification to the pool shell, circulation system and appurtenances occur. It does not include the replacement of equipment or piping previously approved by the department, provided that the type and size of equipment are not changed, nor does it include normal maintenance or repair.

Note: See listing in ch. SPS 390 Appendix A-390.03 (26).

- (27) "Run-out slide" means a waterslide where the rider does not enter into a plunge pool, but has a deceleration area that permits the rider to come to a stop before exiting the slide flume.
- **(28)** "Shallow portion" means the portion of a pool having a design water depth of 5 feet or less.
- **(29)** "Skimmer" means a device installed in a pool wall at the water level that is connected to the circulation piping and is intended to skim debris from the surface of a pool.
- **(30)** "Slip-resistant" means a material that when wet has a coefficient of friction greater than 0.5.
- **(31)** "Splash zone" means the area where water falls on the floor of an interactive play attraction.
- **(32)** "Spray feature" means equipment that produces a flow of water on the patrons as part of a recreational experience.

Note: Spray features include geysers, water cannons and dumping buckets.

- **(33)** "Swimming pool complex" means two or more pools that are located within the same enclosure or room.
- (34) "Swimout" means an underwater seat area that has a floor that is higher than the floor of the pool and has walls that are recessed within the main pool wall.
- (35) "Suction outlet" means a discharge port installed in the wall or floor of a pool that connects by way of piping to a pump.
- (36) "Tourist rooming house" has the meaning found in s. 254.61 (6), Stats.

Note: Section 254.61 (6), Stats., reads:

"Tourist rooming house" means any lodging place or tourist cabin or cottage where sleeping accommodations are offered for pay to tourists or transients. "Tourist rooming house" does not include:

(a) A private boarding or rooming house, ordinarily conducted as such, not accommodating tourists or transients.

(b) A hotel.

(c) Bed and breakfast establishments.

- (37) "Turnover rate" means the time for a given volume of water to pass through the circulation system. The volume of water is generally the basin volume and the time is usually expressed in hours.
- (38) "Water attraction" means a public facility with design and operational features that provide patron recreational water activity other than conventional swimming and involves partial or total immersion of the body. Types of water attractions include:
- (a) "Activity pool" means a water attraction with a depth of greater than 24 inches designed primarily for play activity that uses constructed features and devices including, but not limited to, pad walks, multiple flotation devices and similar attractions.

Note: The installation of a single basketball hoop, single flotation device or a single volleyball net does not transform a pool into a water attraction.

(b) "Leisure river" means a stream of near—constant depth in which the water is moved by pumps or other means of propulsion to provide a river—like flow that transports users over a defined path. A leisure river may include play features and devices. A leisure river may also be referred to as a tubing pool or a current channel.

- (c) "Plunge pool" means a pool with a depth of greater than 24 inches, located at the exit end of a waterslide flume and intended and designed to receive slide users emerging from the flume.
- (d) "Vanishing edge pool" means a water attraction where the top of one or more of the basin walls are submerged with no accompanying decks.
- (e) "Vortex pool" means a circular pool that is equipped with a method of transporting water in the pool for the purpose of propelling users at speeds dictated by the velocity of the moving stream
- (f) "Wave pool" means a water attraction designed to simulate breaking or cyclical waves for the purposes of surfing or general play.
- (g) "Zero-depth entry pool" means a water attraction having a sloped entrance to where the water depth is zero inches at the shallowest point.
- **(39)** "Water attraction complex" means an enclosure or room where there are two or more water attractions or a water attraction and any number of public swimming pools.
- **(40)** "Waterslide" means a slide where a water flow of 100 gallons per minute or more is intended to carry a rider down a flume.

History: CR 08–056: cr. Register February 2009 No. 638, eff. 3–1–09; renumbering of (39) and (40) made under s. 13.92 (4) (b) 1., Stats., Register February 2009 No. 638; correction in (14) made under s. 13.92 (4) (b) 6., Stats., Register December 2011 No. 672.

SPS 390.04 Plan review and approval. (1) REVIEW. (a) *Review requirements.* All designs under the scope of this chapter shall be submitted to the department for review and receive approval from the department prior to the start of construction in accordance with this section.

Note: The Department forms required in this chapter are available for a nominal fee at telephone 800–DOC–SALE or 411 (Telecommunications Relay) or at docsales@doa.state.wi.us, or at no charge at the Department's Web site at http://dsps.wi.gov through links to Division of Industry Services forms.

Note: For submittal of plumbing plans, see s. SPS 382.20.

- (b) *Plans and specifications*. 1. At least 4 and no more than 5 complete sets of plans and one copy of specifications for the public swimming pool or water attraction design shall be submitted for review. These sets of plans and copies shall be clear, legible and permanently marked.
- Plans submitted for review shall be accompanied by sufficient information for the department to determine if the installation and its performance will meet the requirements of this chapter.

Note: Sufficient information may include the diving board manufacturer's installation requirements and skimmer NSF/ANSI 50 ratings.

- 3. a. Plans and specifications, including adequate supporting design data, shall be prepared by a Wisconsin registered architect or professional engineer and bear that person's seal and signature.
- b. Structural review of pool slides shall be based on conformance with the design requirements of slides and tower structures under ch. SPS 362.
- 4. The design for and extent of replaced or altered equipment and piping shall be included on the submittal of reconstructed or altered swimming pools or water attractions.
- 5. Pursuant to s. SPS 302.07 (3), the department shall review and make a determination on an application for plan review within 15 business days.
- (c) *Revised submittals*. All changes or modifications, involving the provisions of this chapter, shall be approved in writing by the department prior to installation.
- (d) Revocation of approval. The department may revoke any approval, issued under the provisions of this chapter, for any false statements or misrepresentation of facts on which the approval was based.
- (e) Expiration of approval. Plans approved by the department shall expire 2 years after the date indicated on the approval letter, if construction has not commenced within that 2—year period.

- (f) *Limitations*. A conditional approval of a plan by the department shall not be construed as an assumption by the department of any responsibility for the design. The department does not hold itself liable for any defects in construction or for any damages that may result from the specific installation.
- (g) Fees. Fees for plan review submittals shall be as specified in ch. SPS 302.
- **(2)** DETAILS. (a) *General*. 1. The name and address of the owner shall be included on the plans or in a separate report.
- A map indicating the exact location of the facility with street address shall be included on the plans or in a separate report.
- (b) Site. Site information shall be included on the plans indicating at least the location of all wells and utilities, topography and natural water features.
- (c) *Plot plan.* 1. A general map and detailed scaled drawings shall be submitted showing the site plan or floor plan of pertinent portions of the public swimming pool or water attraction structure, public swimming pool or water attraction orientation, including the location of all slides, interactive play attractions and play features. The designed pool water elevation shall be shown on the detailed drawing.
- All water supply facilities, sources of drinking water, public or private sewers and relative elevations of paved or other walkways and the equipment room floor shall be shown on the plans.
- 3. When public water and sewer systems are proposed to serve the public swimming pool or water attraction, the elevations of storm and sanitary sewer inverts and street grade shall be shown on the plans.
- (d) Construction plans. Detailed scaled and dimensional drawings for each individual pool or water attraction shall include at least all of the following:
- 1. A layout plan showing dimensioned longitudinal and transverse cross sections of the public swimming pool or water attraction. Include location and type of inlets, overflows, pool drains, suction outlets, deck drains, drinking fountains or sources of drinking water, piping, entries and exits, hosebibbs, fences, telephones, design of deck, curb or walls enclosing the pool, paved walkways, overflow gutters or devices, ladders, stairs, diving boards, slides and play features.
- 2. A flow diagram showing the location, plan, elevation and isometrics of filters, pumps, chemical feeders, ventilation devices, heaters, surge tanks including operating levels, backflow preventers, valves, piping, flow meters, gauges, thermometers, test cocks, sight glasses and the drainage system for the disposal of pool and filter wastewater.
- 3. The plan drawings for all available sanitary facilities and any bathhouse facilities provided including dressing rooms, lockers and basket storage, showers and all other plumbing fixtures.
- 4. A single table with the specifications for the pool or water attraction and all associated equipment.
- 5. The design information used to determine the surface area and volume of the pool or water attraction.
- (e) *Specifications*. Complete technical specifications for the construction of the pool or water attraction and all appurtenances to accompany the drawings under par. (d), shall include at least all of the following:
 - 1. All construction details not shown on the plans.
- Detailed requirements for the type, size, operating characteristics and rating of all mechanical and electrical equipment.
- Number and location of plumbing fixtures and piping associated with the pool.
 - 4. The sources of all water supplies.
- 5. Filter media such as diatomaceous earth, sand, gravel or other approved material.

- 6. Any information related to the project requested on the plan submittal application.
- 7. Any other information necessary to determine compliance with this chapter.
- (3) ALTERNATE PUBLIC SWIMMING POOL OR WATER ATTRACTION DESIGN REVIEW. (a) *Innovation*. The provisions of this chapter are not intended to prevent innovative designs for public swimming pools or water attractions. The department may issue an approval of an alternate design if the design complies with the intent of this chapter.
- (b) Alternate designs. 1. For an alternate public swimming pool or water attraction design, an approval shall be required before statewide installation and use.
- 2. Alternate designs submitted for review shall be accompanied by sufficient information for the department to determine if the design and its performance will meet the requirements of this chapter.
- 3. The department shall review and make a determination on an application for an alternate design submittal within 90 days of receipt of all information and fees required for completion of the review.
- 4. The department may include specific conditions in issuing an approval for an alternate design, including an expiration date for the approval. Violations of the conditions under which an approval is issued shall constitute a violation of this chapter.
- 5. If, upon review, the department determines that an alternate design does not comply with the intent of this chapter, the request for approval shall be denied in writing.
- 6. If a design receives alternate approval, a plan for the site-specific public swimming pool or water attraction complying with the alternate design approval shall be submitted in accordance with sub. (1).
- (c) Revisions. If an approved alternate design is modified or additional assertions of function or performance are made, the approval shall be considered null and void, unless the design is resubmitted to the department for review and approval is granted.
- (d) Revocation of approval. The department may revoke an approval issued under this section for any false statements or misrepresentation of facts or data on which the approval was based, or as a result of design failure.
- (e) *Limitations*. An approval issued by the department for an alternate design may not be construed as an assumption of any responsibility for defects in design, construction or performance of any installation or for any damages that may result.
- (f) Fees. Fees for the review of an alternate design under this section and any onsite inspections shall be submitted in accordance with ch. SPS 302. Fees for any miscellaneous inspections shall be as specified in s. SPS 302.04 (2).
- **(4)** EXPERIMENTAL PUBLIC SWIMMING POOL OR WATER ATTRACTION DESIGN REVIEW. (a) *Experimental review*. The provisions of this chapter are not intended to prevent innovative designs for public swimming pools or water attractions. The department may issue an approval of an experimental public swimming pool or water attraction design for the purpose of proving compliance with the intent of this chapter.
- (b) Experimental designs. 1. Experimental public swimming pool or water attraction designs submitted for review shall be accompanied by sufficient information as requested by the department.
- The department shall review and make a determination on an application for an experimental submittal within 120 days of receipt of all information and fees required for completion of the review.
- 3. The department may include specific conditions in issuing an approval for an experimental design, including an expiration date for the approval. Violations of the conditions under which an approval is issued shall constitute a violation of this chapter.

- 4. If, upon review, the department determines that an experimental design is not acceptable, the request for approval shall be denied in writing.
- 5. If a design receives experimental approval, a plan for the site–specific public swimming pool complying with the experimental design approval shall be submitted in accordance with sub. (1).
- The department may limit the number of applications for review of experimental systems.
- (c) *Revisions*. If an approved experimental design is modified or additional assertions of function or performance are made, the approval shall be considered null and void, unless the design is resubmitted to the department for review and approval is granted.
- (d) Revocation of approval. The department may revoke an approval issued under this section for any false statements or misrepresentation of facts or data on which the approval was based, or as a result of design failure.
- (e) *Limitations*. An approval issued by the department for an experimental design may not be construed as an assumption of any responsibility for defects in design, construction or performance of any installation or for any damages that may result.
- (f) Fees. Fees for the review of an experimental design under this section and any onsite inspections shall be submitted in accordance with ch. SPS 302. Fees for any miscellaneous inspections shall be as specified in s. SPS 302.04 (2).

Note: Plans and specifications are to be submitted to the Department's Division of Industry Services, P.O. Box 7162, Madison, WI 53707–7162 or to 1400 East Washington Avenue, Madison, WI 53703.

History: CR 08–056: cr. Register February 2009 No. 638, eff. 3–1–09; correction in (1) (b) 3. b., 5., (g), (3) (f), (4) (f) made under s. 13.92 (4) (b) 7., Stats., Register December 2011 No. 672.

SPS 390.05 Construction. (1) Construction Supervision. (a) *Options.* 1. The installation, alteration or reconstruction of any public swimming pool or water attraction shall be under the supervision of a construction contractor pursuant to s. 443.14 (6), Stats., or a Wisconsin registered architect or engineer.

Note: Section 443.14 (6), Stats., reads: Notwithstanding any other provision of this chapter, contractors, subcontractors or construction material or equipment suppliers are not required to register under this chapter to perform or undertake those activities which historically and customarily have been performed by them in their respective trades and specialties, including, but not limited to, the preparation and use of drawings, specifications or layouts within a construction firm or in construction operations, superintending of construction, installation and alteration of equipment, cost estimating, consultation with architects, professional engineers or owners concerning materials, equipment, methods and techniques, and investigations or consultation with respect to construction sites, provided all such activities are performed solely with respect to the performance of their work on buildings or with respect to supplies or materials furnished by them for buildings or structures or their appurtenances which are, or which are to be, erected, enlarged or materially altered in accordance with plans and specifications prepared by architects or professional engineers, or by persons exempt under subs. (1) to (5) while practicing within the scope of their exemption.

- 2. The supervising construction contractor, architect or engineer shall be responsible for the public swimming pool or water attraction being in conformance with this chapter and the plans and specifications approved by the department.
- 3. At the time of the arranging the first inspection, the owner or the owner's authorized agent shall designate to the department the name and address of the supervising construction contractor or the name and certification number of the supervising architect or engineer.
- (b) Operation and maintenance instructions. Upon completion of any public swimming pool or water attraction, the owner or owner's agent shall be given complete written instructions concerning operation of the pool or water attraction, all equipment, the circulation system, and the maintenance of the water quality.
- (c) *Certification of compliance*. 1. Prior to the completion of the final inspection of any public swimming pool or water attraction, the supervising construction contractor, architect or engineer shall provide to the department a compliance statement.
- 2. The compliance statement shall certify that the installation is in compliance with this chapter.

- 3. The compliance statement shall be in a format acceptable to the department.
- **(2)** CONSTRUCTION INSPECTION. (a) Every new installation, alteration or reconstruction of a public swimming pool or water attraction shall be inspected as required in this section.
- (b) The construction, alteration or reconstruction of any public swimming pool or water attraction shall be inspected by an authorized representative of the department.

Note: See ch. SPS 390 Appendix \widehat{A} 390.05 (3) for listing of additional authorized representatives of the department.

- (c) 1. A rough–in inspection shall be conducted when the piping system is installed and before the piping system is covered.
- 2. The supervising construction contractor, architect or engineer shall notify the department's authorized representative by telephone when underground work is complete and ready for an inspection to be scheduled.
- 3. Except as provided under subd. 3., work may not proceed until the inspection has been completed.
- 4. If the inspection is not made by the end of the normal business day following the day of notification, not including Saturday, Sunday or legal holidays, the installation work may proceed.
- (d) 1. A final inspection shall be made when the construction, alteration or reconstruction is complete.

Note: A final inspection includes, but is not limited to, sanitary facilities, pools, fences and decks.

- 2. The supervising construction contractor, architect or engineer shall notify the department's authorized representative by telephone when all work is complete and ready for an inspection to be scheduled.
- 3. A request for the final inspection shall be made at least 24 hours prior to the requested time for the inspection.
- 4. The final inspection shall be completed within 5 business days of the requested inspection date.

Note: Inspections are only available during standard business hours.

- (e) The supervising construction contractor, architect or engineer shall provide the necessary equipment and personnel required for the inspection as requested by the authorized representative of the department.
- (f) If the authorized representative of the department finds that the installation does not comply with this chapter, necessary corrections shall be made to achieve compliance. The authorized representative of the department shall be notified by the supervising construction contractor, architect or engineer when the corrections are completed.
- (3) AUTHORIZED INSPECTION AGENT. (a) Upon request from a governmental unit, the department may delegate to the governmental unit the responsibility to conduct construction inspections of any public swimming pool or water attraction in accordance with this section.
- (b) The delegation of inspection authority by the department shall be contingent upon a request by the governmental unit demonstrating sufficient capabilities to complete the construction inspections.
- (c) The department shall provide the governmental unit with a written decision of authorization or denial relative to the request under this subsection concerning construction inspection.
- (d) The department shall monitor and periodically evaluate the construction inspection functions that are authorized to the governmental unit under this section.
- (e) If a governmental unit wishes to discontinue the authorized construction inspection function under this section, written notification shall be made to the department at least 30 days prior to the discontinuance.
- (f) The authorization to conduct construction inspections may be revoked by the department at the department's sole discretion. **History:** CR 08–056: cr. Register February 2009 No. 638, eff. 3–1–09.

SPS 390.07 Fines. Any person who violates this chapter or any plan or specification included as part of an approval that is issued under this chapter shall be fined pursuant to s. 145.26 (6), Stats., not less than \$100 nor more than \$5,000 for each violation. Each day of continued violation is a separate offense.

History: CR 08-056: cr. Register February 2009 No. 638, eff. 3-1-09.

Subchapter II — The Design of Public Swimming Pool and Water Attractions

SPS 390.10 Minimum design requirements. (1) GENERAL REQUIREMENTS. (a) Any construction or alteration of a pool or water attraction shall be designed and installed as specified under this subchapter.

- (b) The design of pools and water attractions shall be based on generally accepted engineering practices. Some of the details of design, construction and installation may vary from the specifications of this code, but the basic engineering principles desirable and necessary to protect the health and safety of pool users and patrons shall be used by the department for situations not addressed in this subchapter.
- (2) LOCATION. Pools and water attractions shall be located on a site conducive to proper operation, maintenance and safety of the pool or water attraction. The site shall be well drained.
- (3) STRUCTURAL STABILITY. All pools and water attractions shall be designed and installed to be structurally sound.
- **(4)** MATERIALS. (a) Pools and water attraction surfaces shall be impervious, easy to clean, inert and nontoxic to humans.
- (b) Pools and water attractions shall be constructed of materials that do not create a toxic condition in the environment.
- **(5)** Freezing. Where subject to freezing temperatures, the basin and appurtenances, piping, filter system, pump and motor and other components shall be designed and constructed to facilitate protection from damage due to freezing.
- **(6)** EQUIPMENT AND MATERIAL APPROVAL. All material and equipment used in the operation of a pool or water attraction within the scope of ANSI/NSF 50 shall conform to ANSI/NSF 50 or the equivalent.
- (7) VENTILATION. Ventilation shall be provided for all indoor pools and water attractions.

Note: See ch. SPS 364 for requirements for ventilation.

- **(8)** SLIP RESISTANCE. (a) The surfaces intended to provide patron footing within the pool enclosure or on the deck shall have a slip—resistant surface.
- (b) The surfaces intended to provide patron footing include patron walkways, deck, stair treads, zero-depth entries and water levels less than 24 inches in depth.

Note: Slide flume surfaces are not intended to provide patron footing.

(9) CONSTRUCTION TOLERANCES. Construction tolerances may not exceed the applicable design dimensions beyond those designated in Table 390.10.

Table 390.10 Construction Tolerances

Design Dimension	Construction Tolerance Permitted
Water depth in areas greater than 5' deep	± 3"
Water Depth in areas up to 5' deep	± 2"
Floor nozzle protrusion	<u>+</u> 1/8"
Stair treads and risers	<u>+</u> 1/2"a
Waterline for skimmer pools ^b	± 1/4"
Waterline for gutter and overflow trench pools	± 1/8"
Wall variance from vertical	± 3°

^a The construction tolerance is measured over the entire staircase at the center of the treads.

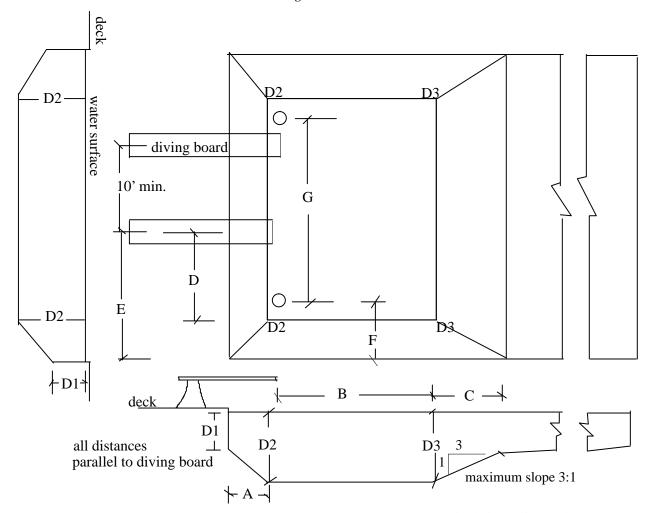
History: CR 08-056: cr. Register February 2009 No. 638, eff. 3-1-09; correction in (9) made under s. 13.92 (4) (b) 7., Stats., Register December 2011 No. 672.

- SPS 390.11 Basin design. (1) GENERAL. (a) Except as provided in par. (b) or (c), pool and water attraction basins shall conform to all of the requirements in this section.
- (b) Therapy pool basin designs shall comply with the basic principles in s. SPS 390.10 (1) (b).
- (c) Competition pool basins may be designed in accordance with the standards of the sanctioning organization.
- (d) Competition pool basins that do not comply with s. SPS 390.10 (8) and made available for open swim shall be permitted only where another pool or water attraction that complies with s. SPS 390.10 (8) is available at the site for open swim.
- (2) STRESS RELIEF. Provision shall be made for the relief of stress to basin walls and floors which may occur as a result of unbalanced hydrostatic pressures.
- (3) DIVING AREAS. (a) Basins that include diving apparatus shall conform to one of the following:
- 1. The basin shall comply with the standards in this subsection.
- 2. The basin shall comply with the standards of a sanctioning organization acceptable to the department.

Note: See ch. SPS 390 Appendix for further information.

(b) The design of a basin that includes a diving area shall comply with the profiles in Figure 390.11–1 and Table 390.11–1.

Figure 390.11-1 **Diving Area Dimensions**



O = main drain suction outlet

^b The construction tolerance for skimmer pools is measured as the difference between skimmer vertical center lines.

Table 390.11–1 Dimensions Related to Figure 390.11–1

Type of Pool		Depths			Lengths						
		D-1 ¹	D-2	D-3	A ²	В	C	D	Е	F ³	G^3
With 26" (2/3 M) Diving Board	Min	5 '0"	9'0"	8'6"	2'6"	**	10'0"	5'0"	10'0"	*	*
	Max	D-2	*	D-2	3′0″	*	*	*	*	10'0"	20'0"
With 30" (3/4 M) Diving Board	Min	5'0"	10'0"	9'6"	3′0″	**	12'0"	5′0″	10'0"	*	*
	Max	D-2	*	D-2	4'0"	*	*	*	*	10'0"	20'0"
With One Meter Diving Board	Min	5'0"	11'0"	10'6"	4'0"	**	15'0"	8'0"	10'0"	*	*
	Max	D-2	*	D-2	5′0″	*	*	*	*	10'0"	20'0"
With 3 Meter Diving Board	Min	5′0″	12'0"	11'6"	5′0″	**	18'0"	10'0"	15'0"	*	*
	Max	D-2	*	D-2	6'0"	*	*	*	*	10'0"	20'0"

- * No limiting dimension.
- ** Distance is as required by the diving equipment manufacturer.
- ¹ The D−1 measurement shall be taken at the end wall or not more than 6 inches from the wall.
- ² The diving board length extending over the pool shall not be less than "A" and in accordance with the diving equipment manufacturer's installation instructions.
- ³ This dimension is only applicable to pools with wall inlets.
- **(4)** Basin obstructions. (a) 1. Protrusions, extensions and other functional elements within a basin may not create a safety hazard.
- 2. Protrusions, extension and other functional elements may not negatively impact the circulation system.
- 3. When an obstruction is a recreational object in water of 24 inches or more in depth, the obstruction shall be a color that contrasts with the color of the basin.
- 4. Basin obstructions in public swimming pools shall be no more than 2 feet in diameter, protrude undiminished in diameter to at least 5 feet above the pool floor and no less than 3 feet above the water level.
- 5. Obstructions including handrails, exercise equipment and therapy structures may only be installed in therapy pools.
- (b) Stair and ladder handrails are not considered basin obstructions when installed in accordance with s. SPS 390.12.
- (5) WALLS AND BULKHEADS. (a) Basin walls. 1. Basin walls shall be vertical.
- Except for vanishing edge designs, basin walls shall extend above the highest water level at all times during operation.
- Protruding corners shall be rounded so as to protect users from lacerations.
- (b) Interior walls and common walls. In addition to the requirements in par. (a), interior walls and common walls may not exceed 18 inches in width.
- (c) *Bulkheads*. Bulkheads may be installed only in pools with a department of health services—approved lifeguard staffing plan that addresses supervision of the bulkhead.
- **(6)** COLORS AND FINISHES. (a) All pool interiors shall be light in color, having a value of 6.5 or greater on the Munsell colororder system.
- (b) All colors, patterns or demarcation lines may not negatively impact observer's visualization of bathers.
- (c) All demarcation lines shall be of contrasting color to the pool interior.
 - (7) FLOOR SLOPE. (a) Basin floors shall slope to drain.

- (b) Basin floor slopes may not exceed 1:12 in water depths less than 5 feet.
- **(8)** Transitional radius. (a) Basin walls shall be joined to the floor with a tangent radius.
- (b) For areas less than 5 feet in depth, the maximum radius between the floor and the basin wall shall be 6 inches.

Note: See ch. SPS 390 Appendix for information on measuring the radius dimension

- **(9)** WATER DEPTHS. (a) Basin depths for diving areas shall comply with Table 390.11–1.
- (b) Basin depths for slide installations shall comply with Table 390.31–1.
- (c) Except as permitted for wading pools in s. SPS 390.20, the shallowest water depth of the shallow end of pools shall be a minimum of 30 inches and a maximum of 42 inches.
- (d) The water depth at the breakpoint in a combination pool shall be no less than 4.5 feet and no more than 5.5 feet.
- (10) VANISHING EDGES. A single vanishing edge basin wall occupying a maximum of 50% of the basin perimeter may be included within a water attraction when all of the following are included in the design:
- (a) The vanishing edge is located adjacent to water that is at least 5 feet deep.
- (b) A catch ledge, a minimum of 3 feet in width or equivalent protection, is included on the dry side of the basin wall.
- (c) The catch ledge shall be located outside of the basin within 3 feet vertically from the top of the basin wall.
- (d) The catch ledge shall be designed to prevent a patron from rolling off the catch ledge.
- (e) The catch ledge surface shall be constructed of materials that will not cause injury from abrasions or lacerations.

Note: See ch. SPS 390 Appendix for further information on the design of vanishing edge basin walls.

History: CR 08–056: cr. Register February 2009 No. 638, eff. 3–1–09; correction in (1) (b), (d), (3) (b), (4) (b), (9) (a), (b), (c) made under s. 13.92 (4) (b) 7., Stats., Register December 2011 No. 672.

SPS 390.12 Entries and exits, stairs, ladders, swimouts and benches. (1) ENTRIES AND EXITS. The minimum number, type and location of entries and exits shall be in accordance with Table 390.12–1.

Table 390.12–1
Entry and Exit Locations and Type

Basin Type	Entry and Exit Requirements					
POOLS	Entry and Exit Requirements					
Swimming Pools	Minimum of two exits					
	Exits within 75 feet along perimeter					
Therapy Pools	As approved by the department					
Wading Pools	Minimum of 50 percent of the pool					
Whirlpools or Cold	Recessed stairs 25 feet from any					
Soak Pools	point in the pool ^a					
WATER ATTRACT	IONS					
Wave Pools	Entry and exit at zero-depth entry,					
	only ^b					
Activity Pools	Exits within 50 feet from any point					
•	in the pool					
Plunge Pools	Entry from slide, only					
-	Exits within 50 feet from any point					
	in the pool ^a					
Leisure Rivers	Minimum of one entry and exit					
Vortex Pools	Minimum of one entry and exit					
DIVING AREAS as	delineated in s. SPS 390.11 (3)					
Diving Areas	On the perimeter of the pool within					
-	50 feet of any point in the diving					
	area ^a					
Other Basin Types	Contact the department					

- ^a Travel to stairs is measured as the most direct path within the basin.
- b Emergency exits may be permitted with written approval of the department.
- (2) ZERO-DEPTH AND SHALLOW ENTRIES. (a) Except as permitted in par. (b) stairs, ladders, recessed treads and swimouts may serve as acceptable entries and exits.
- (b) Where the distance from the pool floor to deck surface is 24 inches or less, such areas shall be considered as providing their own natural mode for entry and exit.
- **(3)** STAIRS AND HANDRAILS. (a) *Stairways*. 1. Stairways shall be located only in areas of the basin with less than 5 feet of water depth.
- 2. Stairways shall be recessed so as not to protrude onto the basin floor.
- 3. All risers at the centerline shall have a maximum uniform height of 10 inches.
 - 4. All treads shall have a minimum depth of 10 inches.
 - 5. Stairways shall have a minimum width of 17 inches.
- All treads shall have a minimum unobstructed surface area of 240 square inches.
- 7. Except as permitted in subd. 8., treads may not project beyond the face of the riser.
- 8. The maximum cantilevered coping at the deck level is one inch.
- 9. a. Except as required in subd. 9. b., stairways shall extend to the basin floor.
- b. When stairways are located in a water depth over 4 feet, the lowest tread shall not be more than 4 feet below the deck.
- 10. The bottom riser height shall be allowed to vary from the other risers as may be required to meet the floor.
- 11. The leading edge of all steps shall be distinguished by a color contrasting with the color of the steps and pool floor.
 - 12. All step corners shall be rounded to a radius of 1/2 inch.

- (b) *Handrails*. 1. Handrails shall be provided for all stairways and ramps.
- Handrails shall be located between 30 and 34 inches above the ramp surface or nosing of the stair treads.
 - 3. Handrails shall be a maximum of 8 feet apart at deck level.
- 4. Handrails shall return to the pool wall, guard or deck or shall be continuous to the handrail of an adjacent stair.
 - 5. Handrails shall be made of corrosion resistant materials.
 - 6. Handrails shall be securely anchored.
- 7. Handrails shall be installed so they cannot be removed without the use of tools.
- 8. The leading edge of stair tread–mounted handrails shall be located on the bottom tread.
- 9. The leading edge of entirely deck—mounted handrails shall be located so as to extend to within 3 inches of the vertical plane of the bottom riser.

Note: See ch. SPS 390 Appendix for further clarification of deck-mounted handrail installation.

- 10. The outside diameter of handrails shall be a minimum of 1-1/4 inches and may not exceed 1-15/16 inches.
- 11. There shall be at least 3 inches but not more than 6 inches clearance between the pool wall and the handrail.
- (4) LADDERS. (a) Ladders shall be provided with two handrails.
- (b) There shall be at least 3 but not more than 6 inches clearance between the basin wall and the ladder.
- (c) The distance between ladder handrails shall be 17 inches minimum and 24 inches maximum.
- (d) There shall be a uniform distance between ladder treads with a 7-inch minimum distance and 12-inch maximum distance.
- (e) Ladder treads shall have a minimum horizontal uniform depth of 2 inches.
- **(5)** RECESSED TREADS. (a) Recessed treads in a basin wall shall have a uniform vertical spacing of no less than 7 inches and no greater than 12 inches measured at the centerline.
- (b) The vertical distance between the pool coping edge, deck or step surface and the uppermost recessed tread shall be 12 inches maximum.
- (c) Recessed treads shall have a depth of no less than 5 inches and width of no less than 12 inches.
 - (d) Recessed treads shall drain into the pool.
- (e) Recessed treads shall be provided with a handrail on each side of the treads.
- **(6)** SWIMOUTS. (a) The horizontal surface of a swimout may not be greater than 20 inches below the waterline.
- (b) A minimum unobstructed surface equal to that required for a stair under sub. (5) shall be provided in a swimout.
- (c) The leading edge of a swimout shall be visually set apart with a marking color to contrast with the swimout.
- (d) A swimout may occupy no more than 20 percent of the perimeter of the basin.
- (e) The horizontal surface of a swimout may extend no further than 48 inches from the main basin wall.
- (7) UNDERWATER SEATS AND BENCHES. (a) Underwater seats and benches shall be located in a recessed area to eliminate any protrusion beyond the main basin wall except in whirlpools and cold soak pools.
 - (b) 1. The width of the bench seat may not exceed 18 inches.
- 2. The depth of the water above the bench seat may not exceed 20 inches.
- (c) The surface of all underwater seats and benches shall be of a color in distinct contrast to the color of the surrounding basin or have a 2-inch leading edge of contrasting boundary line.

- (d) The words "bench below" shall be placed on the deck at the edge of the basin at the bench area in a color in distinct contrast to the deck background.
- (e) Underwater seats and benches may not be considered an entry or exit.
- **(8)** Lift Chairs. Water supply outlets serving lift chairs shall terminate within 18 inches of the chair's support post.

History: CR 08–056: cr. Register February 2009 No. 638, eff. 3–1–09; correction in (1), Table 390.12–1 made under s. 13.92 (4) (b) 7., Stats., Register December 2011 No. 672.

- **SPS 390.13 Deck. (1)** MINIMUM DECK. (a) Except as permitted in pars. (b) to (e), deck shall extend around the entire perimeter of all basins within the same enclosure.
- (b) A water attractions shall be provided with deck immediately adjacent to a basin where patrons are allowed to walk.
- (c) A wading pool shall be provided with deck around at least 50 percent of the basin perimeter.
- (d) A whirlpool shall be provided with deck around at least 50 percent of the basin perimeter.
- (e) A therapy pool shall be provided with deck at all entry and exit points.
- (2) DECK WIDTH. (a) Except as required in pars. (b) to (e), deck shall extend for at least 6 feet from all basins.
 - (b) Deck shall extend for at least 5 feet from a whirlpool basin.
- (c) Deck shall extend for at least 3 feet around deck obstructions and equipment.
- (d) Deck shall extend for at least 12 feet from a basin with a water depth exceeding 24 inches to a basin with a water depth less than 30 inches or an interactive play attraction.
- (e) Deck shall extend for a minimum 15 feet from a basin to locker or shower room doors where the basin meets all of the following criteria:
 - 1. The basin consists of 3,500 square feet of water surface.
 - 2. The basin has a water depth exceeding 24 inches.
- (f) Deck required in par. (e) shall extend for at least 12 feet wide at all locker or shower room doors.
- (g) Deck areas that do not provide the minimum deck required in pars. (b) to (f) shall be installed so as to permanently prohibit public access from the deck.
- (3) DECK OBSTRUCTIONS. (a) Except as permitted in par. (c), deck obstructions, including roof support columns, may be no greater than 2 feet in diameter and of contrasting color so as to provide adequate clearance, safety, visibility and access where a department of health services—approved lifeguard staffing plan is not required.

Note: Deck obstructions include pillars, play equipment and themeing. Equipment includes but is not limited to ladders, life guard chairs, lift chairs and handrails.

- (b) Deck obstructions shall extend a minimum of 3 feet above the deck so as not to create a tripping hazard.
- (c) Deck obstructions may occupy a maximum of 10 percent of the pool perimeter for basins where a lifeguard staffing plan is not required.
- (4) IN-DECK VENTILATION SYSTEMS. (a) Ventilation registers in decks shall be installed so that water flowing from the surrounding pool deck will not enter the registers, but will flow to the deck drains serving the deck.
- (b) Ventilation registers in decks shall be installed so that the registers are one inch higher than the deck drain grating.
- (c) Where ventilation registers are installed in decks, the owner of the facility shall obtain approval from the department of health services for their means of deck maintenance.
- **(5)** DECK SLOPES. (a) Except as permitted in subds. 2. and 3., interior decks shall be sloped so as to effectively drain to deck drains.
- 1. The maximum slope of interior decks shall be ½ inch per foot

- 2. A maximum of 6 feet of deck adjacent to a plunge pool exit, stairway or runout slide terminal section may discharge to the surge tank.
- 3. A maximum width of 20 inches of deck between a wall and a basin may discharge to the basin.
- (b) 1. Except as permitted in subd. 2., exterior decks shall be sloped a maximum of ½ inch per foot as to effectively drain to deck drains, perimeter areas or to the plumbing storm system.

Note: See s. SPS 382.36 for plumbing storm system design information.

- 2. Exterior elevated decks may be drained to underlying soils to infiltrate.
- (c) Decks shall be constructed so that standing water shall be no deeper than 1/8 inch, 20 minutes after the cessation of the addition of water to the deck.
 - Note: Two USA quarters may be stacked in order to test the standing water depth.
- **(6)** DECKS, RAMPS AND WALKING AND STEP SURFACES. (a) 1. Decks, ramps walking and step surfaces shall be nontoxic.
 - 2. Surfaces shall be slip resistant.
 - 3. Surfaces shall be easily cleanable.
- Surfaces shall not cause injury to user's feet under normal conditions.
- (b) The deck edge that pool patrons may come in contact with shall be radiused, tapered or otherwise relieved to minimize sharpness.
- (7) JOINTS. (a) The maximum joint width between pool decks and other decks or walkways, including joint material, shall be 3/8 inch of horizontal clearance with a maximum difference in vertical elevation of ½ inch.

Note: This section refers to joint widths between the pool deck and other adjacent decks.

- (b) Construction joints between pools and concrete decks shall be watertight.
- **(8)** DECK STAIRS. (a) Exterior deck stair risers shall be uniform and have a minimum height of 4 inches and a maximum height of 7 inches.
- (b) Exterior deck stair treads shall be uniform and have a minimum depth of 11 inches.
- (c) A handrail shall be provided along both sides of stairs having more than one riser including the riser to the deck.
- (d) The height of the handrail shall be at least 34 inches but not more than 38 inches above the nosing of the tread.
- (e) Handrails shall return to the pool wall, guard or deck or shall be continuous to the handrail of an adjacent stair.
- (f) Handrails shall be located at the outside edge of stairs. Note: Interior deck stairs shall comply with the requirements in chs. SPS 361 to 366, the Commercial Building Code.
- **(9)** Service Equipment. (a) Access to valves. 1. Valves installed in or under any deck shall have access provided for operation, service and maintenance.
 - 2. Access covers shall be provided for valve pits.
- (b) *Cleaning*. 1. One hose bibb shall be provided in each public swimming pool or water attraction equipment room.
- 2. Additional hose bibbs shall be provided as necessary, and at intervals so as to permit adequate cleaning of the deck and toilet facilities using a maximum of 100 feet of hose when laid across the deck surface.
- **(10)** LANDSCAPING. (a) Landscaping within the barrier required in s. SPS 390.18 (4) shall comply with at least one of the following:
- 1. Organic material and inorganic pervious material shall be separated from the otherwise required deck by an additional 5 feet of deck.
- 2. Organic material and inorganic pervious material shall be installed in a 4-inch depression surrounded by a 42-inch high barrier.
- (b) Sand play areas may not be located within a pool enclosure unless all of the following are met:

- 1. The sand play area is separated from the deck by a 42-inch high rope and bollard or other fence barrier.
- 2. Foot or body showers shall be provided at any entrances to the deck from the sand play area.
- 3. Sand play areas shall be located outside the deck required in sub. (2).

History: CR 08–056: cr. Register February 2009 No. 638, eff. 3–1–09; correction to numbering of (8) (f) made under s. 13.92 (4) (b) 1., Stats., Register February 2009 No. 638; correction in (10) (a) (intro.) made under s. 13.92 (4) (b) 7., Stats., Register December 2011 No. 672.

- **SPS 390.14 Circulation systems.** A water circulation system consisting of pumps, piping return inlets and suction outlets, filters and other necessary equipment shall be provided that complies with all of the following requirements:
- (1) TURNOVER RATE. Circulation system equipment shall be designed to produce a turnover rate as specified in Table 390.14–1 or Table 390.14–2.

Note: See ch. SPS 390 Appendix for further information.

Table 390.14–1 Maximum Turnover Rates^a

Area/Basin Type ^b	Maximum Turnover Rate (hours) ^c
Swimming/Diving	6
Activity	2 ^d
Interactive Play Attraction	0.5
Lap Lanes	6
Leisure River	2
Plunge	1
Runout Slide	1
Vortex	1
Wave	2
Cold Soak	4
Wading Pool	1
Whirlpool	0.5

a Calculate an average turnover time for multi-sectional basins.

Table 390.14–2 Therapy/Exercise Turnover Times

Temperature in °F	Load ^a (gals/person)	Maximum Turnover Time (hours)
< 72 – 93	≥ 2,500	4
< 72 – 93	≥ 450	2
< 72 – 93	<u>< 450</u>	1
> 93 – 104	N/A	0.5

N/A Not applicable

Note: A therapy area within a multi–section pool having a temperature of \leq 93 °F is considered to be an activity pool.

- (2) SEPARATE SYSTEMS. The circulation system shall be separate for each public swimming pool or water attraction.
- (3) SEPARATION FROM SLIDES AND PLAY FEATURES. (a) Except as provided in pars. (b) and (c), public swimming pool or water attraction circulation systems may not serve slide or spray features.
- (b) A maximum of 10 percent of the required circulation system rate may be provided for the lubrication of slides or to spray features.
- (c) Flow in excess of the required circulation rate may serve slides and spray features.
- (4) ACCESSIBILITY. Circulation system equipment, including but not limited to pumps, skimmers, filters, gauges, meters and

- thermometers, shall be readily accessible for inspection, repair or replacement.
- **(5)** COMPONENT STANDARDS. Equipment that is within the scope of ANSI/NSF 50, circulation system components and related materials, shall be listed by an acceptable listing agency to meet ANSI/NSF 50 or equivalent.
- **(6)** INSTALLATION. (a) Pool equipment and related piping shall be supported to prevent damage from misalignment and settling.
- (b) Pool equipment shall be installed in accordance with manufacturer's printed instructions and as specified in this chapter. If there is a conflict between the manufacturer's printed instructions and requirements of this chapter, the requirements of this chapter shall take precedence.
- (7) VELOCITIES AND PIPE SIZING REQUIREMENTS. (a) Velocities in the circulation system may not exceed:
 - 1. Ten feet per second in discharge piping other than copper.
 - 2. Eight feet per second in copper discharge piping.
 - 3. Six feet per second in suction piping.
 - 4. One and one-half feet per second through suction grates.
- (b) Pool piping shall be sized to permit the rated flows for filtering and cleaning without exceeding the maximum design head of the pump.
- **(8)** GAUGES AND FLOW METERS. (a) A pump suction compound gauge shall be included in all circulation systems.
- (b) A pump discharge gauge shall be located upstream of all throttling valves.
- (c) A filter pressure gauge shall be included serving all filters in circulation systems.
- (d) A flow meter capable of displaying flow during filtration shall be included in all circulation systems.
- **(9)** TESTING. Circulation system piping that is installed onsite shall be subjected to an induced static hydraulic pressure test at 25 pounds per square inch for at least one hour.
- **(10)** FILTERS. (a) *Design*. Filters shall be specified so that when operated and maintained in accordance with the manufacturer's printed instructions, the system provides the water clarity required in ch. DHS 172.
- (b) Maximum flow rate. 1. Filters other than high rate sand filters shall be specified so that the maximum flow rate does not exceed those under ANSI/NSF 50.
- 2. High rate sand filters shall be specified so that the maximum flow rate does not exceed 15 gallons per minute per square foot or bed surface area.
- (c) *Pressure release*. 1. Pressure—type filters shall be provided with a means to permit the release of internal pressure.
- 2. Filters incorporating an automatic air vent as the principal means of air release shall have a lid that provides a slow and safe release of pressure as a part of the design and have manual air release in addition to the automatic release.
- 3. Separation tanks used in conjunction with a filter tank shall comply with subd. 2.
- 4. The following statement shall be placed within the area of the air release so as to be clearly visible: "WARNING. DO NOT START UP THE SYSTEM AFTER MAINTENANCE WITHOUT FIRST OPENING THE AIR RELEASE AND PROPERLY ASSEMBLING THE FILTER AND SEPARATION TANK."
- **(11)** CIRCULATION PIPING. (a) Circulation piping shall be listed as meeting one of the following methods:
- ANSI/NSF 50 by a listing agency acceptable to the department.
 - 2. Chapter SPS 384.
- (b) All circulation piping shall be listed to withhold a pressure 50 percent greater than the maximum design pressure.

^b For pool types not listed herein, contact the department.

^c Based on flow and pressure drop with a clean filter condition.

^d Or as otherwise approved by the department.

^a The number of persons is equal to the posted patron load.

- **(12)** PUMPS AND MOTORS. (a) All circulation pumps shall be capable of providing the design flow rates at one of the following minimum total dynamic heads:
 - 1. Eighty feet for diatomaceous earth filters.
 - 2. Seventy feet for sand or cartridge filters.
 - 3. Fifty feet for vacuum filters.
- 4. A maximum total dynamic head value recommended by the filter manufacturer that allows the filter to function under all operating conditions.
- (b) Pumps located below the waterline of a basin shall have isolation valves installed on suction and discharge lines.
- (c) Pumps located above the waterline of the pool shall be self– priming or the system shall be designed to provide a means for priming.
- (d) Intake strainers shall be provided upstream of all circulations pumps on pressure filter systems.
 - (e) Mechanical seals shall be corrosion resistant.
- (13) RETURN INLETS AND SUCTION OUTLETS. (a) Inlets and outlets shall be provided and arranged to produce a uniform circulation of water and maintain the distribution of sanitizer residual throughout the pool.
- (b) Return inlets. 1. Return inlets shall be designed and installed so as to not constitute a hazard to the patron.

Note: An example of an inlet installation constituting a hazard to a patron is an inlet installed on a racing lane cross.

- 2. There shall be at least 2 inlets per circulation system.
- 3. Except as provided in subd. 4., the velocity of flow through any inlet orifice shall be in the range of 5 to 20 feet per second **Note:** See ch. SPS 390 Appendix for inlet velocity information.
- 4. For pools equipped with skimmers the velocity of flow through any inlet orifice shall be in the range of 10 to 20 feet per second
- 5. Except for leisure rivers, the minimum number of return inlets shall be based on at least one additional inlet per 300 square feet of pool surface area or fraction thereof.
- 6. There shall be at least one wall return inlet for each 10 feet of stairway width, recessed bench length or swimout length or width or fraction thereof.
 - 7. Bottom return inlets shall be flush with the basin floor.
- 8. Bottom return inlets shall be considered to have an area of influence of a radius of 10 feet.

Note: See ch. SPS 390 Appendix for further explanatory material.

- 9. Wall return inlets may not extend more than one inch into a basin.
- 10. Except for leisure rivers, there shall be a wall return inlet within 5 feet of each corner of a basin wall.
- (c) *Suction outlets.* 1. Suction system flow through main drains shall be designed to accommodate 100 percent of the circulation flow rate in accordance with all of the following:
- a. All basins shall be provided with a suction outlet in the lowest point of the basin in the floor or the wall.

Note: For main drains installed in diving wells, see Figure 390.11-1 and Table 390.11-1.

- b. Where 2 or more drains connect within the circulation system, all drains minus any one in the set shall be designed to collectively convey 100 percent of the circulation flow rate.
- c. The distance between the bottom of the suction outlet grate and the opening of the suction pipe shall equal or exceed at least 1.5 times the inside diameter of the suction pipe.
- 2. Suction outlet grates shall comply with at least one of the following requirements:
- a. A single grate having at least one dimension of length, width, diagonal or diameter that is at least 36 inches.
- b. Two or more grates of any size separated from other suction outlets by at least 3 feet.

- 3. Suction systems shall be designed so that the maximum flow rates are not exceeded under operating conditions.
- 4. Suction grates and covers shall be listed as conforming to ASME/ANSI A112.19.8.
- 5. The maximum opening of any suction grate shall prevent the passage of a ½-inch sphere.
- a. Barriers shall be provided on all wave pool caisson walls.
- b. Openings in caisson barriers shall prevent the passage of a 4-inch sphere.
- 7. Vacuum fittings are not permitted within public swimming pools or water attractions.
- (d) Surface skimming systems. 1. Surface skimming systems shall be included in the design of and installed to serve all basins.
- Surface skimming systems shall be designed and constructed to skim the basin surface when the water level is maintained within the operational parameters of the system's rim or weir device.
- Skimmers shall be located so as to maintain effective skimming action.
- Skimmer covers located on a walking surface shall be designed and installed to comply with all of the following requirements:
 - a. The skimmer cover shall be appropriately seated.
 - b. The skimmer cover shall be slip resistant.
- c. The skimmer cover shall be sufficiently strong so as to withstand normal use.
 - d. The skimmer cover may not create a tripping hazard.
- 5. Equalizer lines shall have an anti-entrapment cover or other entrapment protection in accordance with ASME/ANSI A112.19 when suction fittings are located in the wall of a basin.
- 6. Where automatic skimming devices are used as the sole overflow system, at least one surface skimming device shall be provided for each 500 square feet or fraction thereof of water surface area.
- 7. Circulation systems shall be designed to carry 100 percent of the rated circulation volume through the skimmers.
- 8. The flow rate through automatic skimmers shall be no less than 3 gallons per minute per inch of skimmer weir width.

Note: The maximum flow rate through skimmers is determined by the ANSI/NSF 50 rating.

9. Acceptable options for surface skimming systems shall be in accordance with Table 390.14–3.

Table 390.14–3
Acceptable Surface Skimming Systems

Pool Type	Acceptable Surface Skimming Systems
Swimming, whirlpools	Gutters, auto skimmers
Activity	Auto skimmers, zero-depth trench, gutters
Leisure River	Single or multiple weirs, gutters, zero- depth trench or auto skimmers
Plunge	Auto skimmers, zero-depth trench, gutters, weirs
Vortex	Skimmers are not allowed in the side area
Wave	Zero-depth trench, skimmers, gutters, perimeter devices
Zero-Depth	Zero-depth trench, skimmers, gutters,
Entry	perimeter devices.
Other	As approved by the department

10. When a gutter skimming system is used, the system shall be connected to a circulation system with an adequate surge capacity to permit all phases of operation.

- 11. a. Except as provided in subd. 11. b., a zero-depth trench shall extend continuously from within 3 feet of one wall of the basin to within 3 feet of the opposite wall of the basin.
- b. Where the entire perimeter of the basin consists of a zero-depth entry, 50 percent shall be evenly-distributed zero-depth trench.

History: CR 08–056: cr. Register February 2009 No. 638, eff. 3–1–09; correction in (10) (a) made under s. 13.92 (4) (b) 7., Stats., Register February 2009 No. 638; correction in (1), (11) (a) 2., (13) (d) 9. made under s. 13.92 (4) (b) 7., Stats., Register December 2011 No. 672.

- SPS 390.16 Mechanical systems. (1) ELECTRICAL. Electrical components shall comply with the requirements of ch. SPS 316.
- **(2)** WATER HEATERS. (a) Water heating equipment shall comply with chs. SPS 364 and 365.
- (b) A thermometer accurate to within plus or minus 2°F of the operating range shall be installed in the circulation piping.
- (c) The thermometer required in par. (b) shall be accessible for reading.
- (d) The use of a toxic solution, such as, but not limited to, heat transfer fluid in a single-wall heat exchanger, is prohibited.
- (e) Water heaters and hot water storage tanks shall be equipped with temperature and pressure relief valves in accordance with ch. SPS 384.
- **(3)** ILLUMINATION. (a) Artificial lighting shall be provided so that all areas of the pool, including the bottom, shall be visible when the pool or water attraction is used during periods of low illumination.
- (b) For outdoor facilities, overhead lighting shall provide a minimum of 3 footcandles of illumination at the water surface and on the deck
- (c) For indoor facilities, overhead lighting shall provide a minimum of 10 footcandles at the water surface and on the deck.
- (d) 1. Except as permitted in subd. 2., underwater lighting shall provide a minimum of ½-watt incandescent light per square foot of water surface area or equivalent.
- 2. If overhead lighting provides a minimum of 15 footcandles illumination at the water surface, no underwater lighting is required.
- (e) For exterior facilities, areas that are designed to operate during periods of low illumination shall be provided with sufficient emergency lighting to permit evacuation of the facility.
- (f) For exterior facilities, emergency lighting shall activate within 10 seconds of lighting failure.
- **(4)** WATER SUPPLY. (a) *Water quality*. The water supply for all public swimming pools and water attractions shall meet the water quality requirements as listed in ch. SPS 382, Table 382.70–1.

Note: Refer to Appendix A–390.16 (4) for s. SPS 382.70 Table 382.70–1.

- (b) *Cross connection control*. Protection of the potable water supply shall comply with s. SPS 382.41.
- (c) Makeup water quality. Makeup water to maintain the water level in all public swimming pools and water attractions and water used as a vehicle for disinfectants or other pool chemicals, for pump priming or for other such additions, shall meet the requirements listed in ch. SPS 382, Table 382.70–1.

Note: Refer to Appendix A–390.16 (4) for s. SPS 382.70 Table 382.70–1.

- (d) *Spray feature water*. Water used for spray features or water falling onto patrons shall be disinfected if supplied from a whirl-pool or wading pool basin.
- **(5)** WASTEWATER DISPOSAL. Wastewater discharges shall be in accordance with ss. SPS 382.38 Table 382.38–1 and 382.33. **Note:** See ch. SPS 390 Appendix for a reprint of Table 382.38–1.
- **(6)** EQUIPMENT ROOM. (a) An equipment room or equipment enclosure shall be provided to serve all public swimming pools and water attractions.

- An equipment room shall be ventilated in accordance with ch. SPS 364.
 - 2. An equipment room shall be drained.
- 3. An equipment room shall be accessible for operation and maintenance of equipment.
- (b) The doors to all rooms in which a chlorine gas feeder is located or a cylinder of compressed chlorine gas is located or stored shall be labeled "DANGER-CHLORINE GAS" in clearly readable letters.

History: CR 08–056: cr. Register February 2009 No. 638, eff. 3–1–09; correction in (1), (2) (a), (e), (4) (a), (b), (c), (5), (6) (a) 1. made under s. 13.92 (4) (b) 7., Stats., Register December 2011 No. 672.

- **SPS 390.17 Sanitizing equipment. (1)** EQUIPMENT STANDARDS. (a) Sanitizing equipment shall be certified to comply with the requirements of NSF/ANSI 50.
- (b) A chemical system that provides the residual required by ch. DHS 172 shall be installed when an alternative means of disinfection is proposed.

Note: Alternative disinfection systems include ultraviolet light, ozone and electrolytic chlorine generation, but are not limited to those systems.

(c) Sanitizing equipment shall be capable of introducing a sufficient quantity of a U.S. EPA-approved sanitizer for normal operating procedures.

Note: See ch. DHS 172 for disinfectant concentration and efficacy requirements.

- (d) Sanitizing equipment shall be certified by a nationally recognized testing laboratory.
- (2) SANITIZING EQUIPMENT. (a) Skimmer baskets may not be used as chemical feeders.
- (b) An automatic controller for controlling the sanitizing equipment shall be installed on all public swimming pools and water attractions.
- (c) The automatic controller shall include a flow sensor installed so that the chemical feed pump will not operate without a return flow to disburse the chemical.
- (d) The automatic controller shall be electrically interlocked with the circulation pump control circuit.

Note: Pool operation requirements are found in ch. DHS 172, Wis. Adm. Code.

(e) The automatic controller and circulation pump shall have separate disconnect switches.

History: CR 08–056: cr. Register February 2009 No. 638, eff. 3–1–09; correction in (1) (b) made under s. 13.92 (4) (b) 7., Stats., Register February 2009 No. 638.

- **SPS 390.18 Safety features. (1)** ROPE AND FLOAT LINES. (a) 1. Except as permitted in subd. 2., a rope and float line shall be provided in all basins:
- a. To separate activity areas, such as plunge areas, climbing walls, pad walks and other areas where patron activity may harm others
 - b. To restrict access to the caisson wall in wave pools.
- c. To identify water depth greater than 5.5 feet in combination pools and activity pools.
- 2. Rope and float lines are not required in areas where the department determines that the installation of the rope and float line would constitute a safety hazard.
- (b) For water depth, the rope and float line shall be located one foot toward the shallow end for each location where the purpose of the rope and float line is to mark a depth change.
- (c) A 4-inch-wide boundary line of contrasting color shall be installed on the basin walls and floor corresponding to the location of the rope and float line.
- (d) For wave generators, the rope and float line shall be located a minimum of 5 feet from the caisson wall.
- (e) The rope and float lines shall be securely fastened to wall anchors.
- (f) Rope and float lines shall be of sufficient size and strength so as to provide temporary support for a pool patron in the water.

- (g) Rope and float lines shall be installed with limited slack so as to provide temporary support for a pool patron in the water.
- **(2)** DEPTH MARKERS. (a) Depth markers shall be installed on all public swimming pools and water attractions that incorporate a water depth over 6 inches.
- (b) Depth markers shall be installed at the maximum and minimum water depths and at all points of slope change.
- (c) 1. Except as provided in subd. 2., water depth markers shall be installed around the perimeter of the basin at intervals no greater than 25 feet and at lesser intervals when indicating a change in water depth not to exceed 2 feet.
- 2. Water depth markers for leisure rivers shall be located every 25 feet on alternate side walls and at all entry points.
- (d) 1. Depth markers shall be indicated in feet, inches or feet and inches and when abbreviated so indicated as "FT" or "IN."
- 2. Depth markers shall be plainly and conspicuously installed at all of the following locations:
- a. On the vertical basin wall except where no portion of the basin wall is visible and above the waterline.
- b. On the top of the coping or edge of the deck next to the basin.

Note: Additional depth markings may also be indicated in metric.

- (e) When additional depth markers are indicated in metric, "meters" shall be abbreviated as "M."
- (f) All water depths indicated on depth markers shall be the depth at the location of the depth marker.
- (g) All depth markers installed on vertical basin walls shall be located so as to be read from the waterside.
- (h) Depth markers installed on decks shall be located no greater than 18 inches from the basin edge and positioned so as to be read while standing on the deck facing the water along the affected perimeter.
- (i) All depth markers installed on decks shall be of slip resistant materials.
- (j) The minimum height of depth marker characters shall be 4 inches. Characters shall be clearly visible and of permanent contrasting color to the background on which applied.
- (k) Depth markers for water deeper than 5 feet shall indicate the maximum basin depth.
- (3) WARNING MARKERS. (a) Pools or water attractions having water depths of 5 feet or less shall be provided with diving prohibition markers located on the deck at intervals of no more than 25 feet
- (b) Diving prohibition markers shall be printed with the text, "No Diving."
 - (c) The "No Diving" text shall be at least 4 inches in height.
- (d) Diving prohibition markers shall include the international "No Diving" symbol.
- (e) "No Diving" text and the "No Diving" symbol shall be clearly visible and of a contrasting color to that of the marker background.
- (4) BARRIERS. (a) Except as provided in par. (b), public swimming pools, water attractions and water attraction complexes shall be separated from surrounding property by a barrier consisting of a fence, wall or building.
- (b) Independent interactive play attractions are not required to be surrounded by a barrier.
- (c) A fence or wall shall be constructed so as to afford no external handholds or footholds.
 - (d) The barrier shall be at least 5 feet in height.
- (e) Gates in the barrier shall be equipped with a self-closing, lockable closure mechanism at a height of at least 54 inches from the bottom of the gate.

- (f) Fences serving as barriers shall have no opening greater than 4 inches in width or diameter.
- (g) The bottom of a fence or wall shall be a maximum of 4 inches from grade.
- (h) Doors in fences and walls shall be self-closing and lockable.
- **(5)** EMERGENCY STOP BUTTONS. Wave action pools, vortex pools, water slides and leisure rivers shall have emergency stop buttons accessible to designated staff as outlined in a staffing plan for the purpose of stopping the propulsion system.

Note: See the electrical code, ch. SPS 316, for location and installation requirements.

History: CR 08-056: cr. Register February 2009 No. 638, eff. 3-1-09.

SPS 390.19 Toilet room and sanitary facilities.

- (1) GENERAL REQUIREMENTS. (a) Toilet and handwash facilities, and public drinking fountains shall be located so to be accessible by a length of paved walking surface no greater than 300 feet from the nearest rim of the most distant public swimming pool or water attraction.
- (b) Showers and dressing facilities shall be provided and located on the premises and accessible by a length of paved walking surface.

Note: All applicable building requirements of chs. SPS 361 to 366 shall apply to the construction of bathhouses.

- (c) 1. The floors of toilet rooms and dressing areas serving public swimming pools or water attractions shall have a smooth, hard, nonabsorbent, slip—resistant surface.
- A smooth, hard, nonabsorbent surface shall extend upward on the walls at least 6 inches.
 - 3. Junctions between walls and floors shall be coved.
- 4. When floor drains are installed, drain openings shall be $\frac{1}{4}$ inch or less in width or diameter.
- (2) Drainage of Covered Areas. (a) Floor drains shall be installed in toilet rooms and locker rooms where sanitary fixtures are located and where the room door is adjacent to the deck or adjacent to the impervious walkway draining to the deck.
- (b) Floor drain openings shall be ½ inch or less in width or diameter.
 - (c) Floors shall be pitched to drain.
- **(3)** Walls. Toilet room and locker room walls shall have a smooth, hard, nonabsorbent surface to a height of at least 4 feet above the floor.
- **(4)** LOCKERS. Lockers shall be set either on solid masonry bases at least 4 inches high or on legs extending at least 10 inches above the floor.
- **(5)** REQUIRED NUMBER OF SANITARY FIXTURES. (a) The required minimum number of toilets, lavatories and showers shall be provided in accordance with Table 390.19.
- (b) 1. Except as provided in subd. 2., the minimum number of drinking fountains shall be provided adjacent to the required deck in accordance with Table 390.19.
- For bed and breakfast establishments, tourist rooming houses or private guest rooms, a source of potable drinking water shall be provided in the enclosure by a fixture installed as per ch. SPS 382 or by providing commercially bottled drinking water.
- **(6)** DIAPER CHANGING STATION. (a) Except as permitted in par. (b), all toilet rooms providing the required sanitary fixtures shall be equipped with a diaper changing station.
- (b) Diaper changing stations are not required in toilet rooms exclusively serving therapy pools.
- (7) SPECTATOR ACCESS. Spectator walkways, restrooms, dressing rooms and seating areas shall be separated from pool patron required deck.

Table 390.19 Minimum Number of Sanitary Fixtures Required at **Public Pools and Water Attractions**

	~	Number of								
Facility (example of location and type) ^a	Cumulative Area of Surface Water (in square feet)		ıblic ilets	Public Urinals	Pul Lava	olic tories	Public Showers		Public Drinking Fountains	
		F	M	M	F	M	F	M		
1. Swimming pools, wading pools and whirlpools in conjunction with sleeping or dwelling units having plumbing, except for items 2. to 5. No open swim lessons permitted. (i.e., apartment,	< 2000	One t	ınisex	0	One u	ınisex	0	0	1ª	
	2000 – 7500	1	1	0	1	1	1	1	1	
hotels, motels, condos and mobile home parks)	> 7500			See no	ote ^b bel	ow for re	quireme	ents.		
2. Swimming pools, wading pools	< 2000	1	1	0	1	1	1	1	1	
and whirlpools without living units, except for items 3. to 5.	2000 – 3999	3	1	2	1	1	2	2	1	
Swimming pools, wading pools	4000 – 5999	4	2	2	2	2	4	4	1	
and whirlpools with sleeping or dwelling units where open swim	6000 – 7499	4	2	2	2	2	5	5	1	
or lessons are permitted and	7500 – 8999	8	2	2	3	2	5	5	2	
water attractions where lessons are conducted. (i.e., municipal	9000 – 9999	10	2	3	4	3	6	6	2	
pools and campgrounds)	10000 – 12999	12	3	3	4	3	6	6	2	
	13000 – 15000	14	3	4	5	4	7	7	3	
	>15,000	See note ^b below for requirements.								
3. Water attractions and water	< 7500	1	1	0	1	1	1	1	1	
attraction complexes with sleep- ing or dwelling units. No open	7500 – 9999	4	1	1	2	2	2	2	2	
swim or lessons permitted. Use	10000 – 14999	8	2	2	2	2	2	2	2	
300 sq. ft. for slides without basins (i.e,. activity pools, water-	15000 – 22499	12	3	3	3	3	3	3	3	
slide plunge pools, leisure river	22500 – 29999	12	3	3	3	3	3	3	3	
or tubing pools and wave pools)	30000 - 37500	16	4	4	4	4	4	4	4	
	>37500		•	See no	ote ^b belo	ow for re	quireme	nts.	•	
4. Water attractions and water	< 7500	2	1	1	1	1	1	1	1	
attraction complexes without sleeping or dwelling units. No	7500 – 9999	6	2	1	2	2	2	2	2	
lessons permitted. Use 300 sq. ft.	10000 – 14999	8	2	2	2	2	2	2	2	
for slides without basins. (i.e., activity pools, waterslide plunge	15000 – 22499	12	3	3	3	3	3	3	3	
pools, leisure river or tubing	22500 – 29999	16	4	4	4	4	4	4	4	
pools and wave pools)	30000 - 37500	20	5	5	5	5	5	5	5	
	>37500			See note b below for re		equirements.				
5. Splash pad (independent of any other pool or attraction)		One unisex 0 One Unisex One rinse off shower		1						
	Patron Load									
6. Therapy/exercise pools.	Up to 10		T		One I	Jnisex	1	1	T	
	11 – 20	2	1	1	1	1	2	2	1	
	21 – 30	2	1	1	2	2	3	3	1	
E – famela M – mala z – lasa tham > – areatan	> 30			I	Per depai	rtment ap	proval			

F = female; M = male; < = less than; > = greater than

For pools in excess of 7,500 sq. ft. and Type 1 above, and for pools in excess of 15,000 sq. ft. and Type 2 above, use the following additions:

• For each 4,000 sq. ft. or fraction thereof, add one sanitary unit - 1.0 male water closet, 1.0 male urinal, 1.0 male lavatory, 4.0 male showers, 1.0 drinking fountain, 4 female water closets, 1.0 female lavatory, 4.0 female showers.

For the requirements listed for additional sanitary facilities each fraction represents an additional fixture.

History: CR 08-056: cr. Register February 2009 No. 638, eff. 3-1-09; correction in (5) (a), (b) 1., 2., Table 390.19 made under s. 13.92 (4) (b) 7., Stats., Register December 2011 No. 672.

^a For pools with spectator areas, see chs. SPS 361 to 366 that contain the requirements for sanitary facilities.

^b For water attractions in excess of 37,500 sq ft., use the following additions:

[•] For each 7,500 sq. ft. or fraction thereof add one sanitary unit – 0.7 male water closets, 1.0 male urinal, 0.85 male lavatories, 1.0 male showers, 0.6 drinking fountains, 4.0 female water closets, 1.0 female lavatory and 1.0 female shower.

Subchapter III — Wading Pools, Whirlpools, Interactive Play Attractions and Cold Soak Pools — Special Requirements

- **SPS 390.20 Wading pools.** Wading pools shall be in compliance with the applicable requirements of ss. SPS 390.04 to 390.19 and with this section:
- (1) The maximum depth of water in a wading pool may not exceed 24 inches.
- **(2)** The maximum depth of water at the accessible perimeter of a wading pool may not exceed 18 inches.
- (3) A piping system may be used to allow a wading pool to be filled using pool water from an adjacent basin, other than a whirl-pool, when the water quality meets the requirements in ch. DHS 172 prior to use.

Note: See ch. SPS 390 Appendix for filling options.

(4) Obstructions extending from the walls or bottom of the wading pool are not permitted except with the approval of the department based on design safety.

History: CR 08–056: cr. Register February 2009 No. 638, eff. 3–1–09; correction in (3) made under s. 13.92 (4) (b) 7., Stats., Register February 2009 No. 638; correction in (intro.) made under s. 13.92 (4) (b) 7., Stats., Register December 2011 No. 672.

- **SPS 390.21 Whirlpools and cold soak pools.** Whirlpools and cold soak pools shall be in compliance with the applicable requirements of ss. SPS 390.04 to 390.19 and with this section:
- (1) All walls within 5 feet of the whirlpool or cold soak pool shall be constructed of impervious material to a height of at least 3 feet above the deck.
- **(2)** (a) 1. Except as provided in subd. 2. or 3., an observation window shall be provided if a whirlpool is located in a separate, enclosed room to allow the owner or operator a clear observation of the whirlpool or cold soak pool from outside the room.
 - 2. A private guest room equipped with a telephone.
- 3. A whirlpool or cold soak pool room where a camera and remote observed monitor is provided.
- (b) Where a camera is provided as in par. (a) 3., signage shall be installed to notify patrons of the camera's use.
- (3) (a) Except as provided in par. (b), whirlpools or cold soak pools may not be located:
- 1. Within 11 feet of a basin where the water exceeds 5 feet in depth.
- 2. Within 11 feet of a basin whose water depth is 6 inches deeper than that of the whirlpool or cold soak pool.
- (b) Whirlpools or cold soak pools may be located adjacent to a pool or water attraction basin if a common wall constructed in accordance with s. SPS 390.11 (5) separates the two basins.
- **(4)** The maximum water depth of a whirlpool or cold soak pool shall be 4 feet measured from the water line.
- **(5)** If the water depth exceeds 24 inches in a whirlpool or cold soak pool, stairs shall be provided.
- (a) Stairways shall be recessed and may not extend past a bench installed in the basin.
- (b) Recessed stairways shall have a minimum unobstructed horizontal tread depth of 10 inches, with a riser height no greater than 12 inches, and shall be uniform except that when the bottom tread is used for a seat, the bottom riser may be a maximum of 14 inches above the whirlpool floor.
 - (c) The minimum width of the stairways shall be 15 inches.
- (d) Handrails shall be securely mounted on each side of stairways.
- (e) The leading edge of deck-mounted handrails shall be located within 3 inches horizontally measured from the vertical plan of the bottom riser.
 - (f) The two handrails shall be separated a maximum of 3 feet.
- **(6)** A whirlpool water agitation system shall be separate from the water circulation system.

- (7) A manually controlled, 15-minute maximum, agitation system timer shall be provided within the pool enclosure.
- **(8)** An emergency stop shall be provided that is tied to the agitation system and circulation system.

Note: See the electrical code for installation and locating requirements.

- **(9)** (a) Except as provided in par. (b), the coping around the perimeter of the whirlpool or cold soak pool may extend vertically a maximum height of 3 inches.
- (b) 1. Transfer walls may extend 16 to 19 inches above the deck
- 2. Transfer wall widths shall be 12 to 16 inches measured at the top of the wall.
- **(10)** A piping system may be used to allow a whirlpool or cold soak pool to be filled using pool water from an adjacent basin, other than a whirlpool when the water quality meets the requirements in s. DHS 172.14 (4) prior to use.

History: CR 08–056: cr. Register February 2009 No. 638, eff. 3–1–09; correction in (10) made under s. 13.92 (4) (b) 7., Stats., Register February 2009 No. 638; correction in (intro.), (3) (b) made under s. 13.92 (4) (b) 7., Stats., Register December 2011 No. 672.

- **SPS 390.22 Interactive play attractions.** Interactive play attractions shall be in compliance with the applicable requirements of ss. SPS 390.04 to 390.19 and with this section.
- (1) DESIGN AND MATERIALS. (a) All materials for walking surfaces on an interactive play attraction shall be slip—resistant.
- (b) 1. A splash zone of an interactive play attraction shall be sloped to drain to the surge tank or pool within the same basin.
- All exterior walking surfaces shall be sloped to drain away from the splash zone.
- **(2)** WATER SUPPLY, PIPING, CIRCULATION AND FILTRATION. (a) The circulation system of an interactive play attraction may not be connected with the feature pump system unless otherwise approved by the department.
- (b) All nozzles that spray from the ground shall be flush with the floor so as to not create a tripping hazard.
- (c) The total water volume of a balance tank, including associated piping, shall be at a minimum of 4 times the combined flow rate of all the attraction pumps and of a sufficient volume so as to allow operation through all cycles of filtration operation.
- (d) All aboveground piping shall automatically drain. Gravity drains shall be of a capacity of at least 125 percent of the discharge.
- (e) The suction intake of the circulation pump shall be located in the lowest point of the balance tank.
- (3) VEGETATION. Plants or vegetation may not be located in the splash zone area.

History: CR 08–056: cr. Register February 2009 No. 638, eff. 3–1–09; correction in (intro.) made under s. 13.92 (4) (b) 7., Stats., Register December 2011 No. 672.

Subchapter IV — Play Features and Slides

- **SPS 390.30 Play features. (1)** GENERAL. Structures and devices not intended for patron activities such as climbing, walking and hanging shall be either designed or supervised to prevent such action.
- (2) IN-WATER PLAY FEATURES. (a) In-water play features installed shall be subject to this subsection.

Note: Examples of in-water play features include, but are not limited to, floating boats and trucks, floatable walks, floatables, spray pad features not in conjunction with a pool or water attraction with a circulation system and other permanently installed features.

- (b) 1. Floating play features may not be installed in pools with water depths of less than 36 inches.
- 2. a. Except as provided in subd. 2. b., a minimum 3 feet of water depth shall be maintained at least 6 feet in every direction from any tethered play feature.
- b. A tethered play feature may be located within 6 feet of a wall when that portion of the wall is padded to a point 6 feet from the play feature.

Note: Padding need only cover the wall above the waterline.

- (c) The means of anchoring of tethered play features shall be configured in such a manner as to minimize circumstances of possible entrapment of patrons, bodies, hair, limbs or appendages when in contact with any element of the play feature or its anchors. **Note:** The use of jacketed chains or cables meets this requirement.
- (d) All in-water play features shall be designed and installed to prevent injury to the user and constructed so as not to create a safety hazard.
- (e) 1. Except as permitted in subd. 2., the length and width of a tethered, in-water play feature shall not exceed 42 inches.
- 2. A tethered, in-water play feature may exceed 42 inches in length when the width, excluding appendages, does not exceed 24 inches.
- 3. The height of a tethered, in-water play feature shall not exceed 20 inches.
- (f) 1. When more than one pad walk is located in the same pool basin, a minimum separation of 10 feet between pad walks shall be provided.
- 2. All deck or basin obstructions within 6 feet of a pad walk shall be padded or encased so as to protect users from abrasion, laceration or contusion.
- (g) Two floatables, other than two pads within a pad walk, shall be separated by a minimum of 10 feet.
- (3) ON-DECK PLAY FEATURES. (a) Play features permanently installed on decks shall be designed and installed to minimize injury to the user and constructed so as not to create a safety hazard.

Note: Examples of on-deck play features include basketball hoops, volleyball nets and other water games.

(b) Spray features may not be located so as to spray on the required deck area of a basin.

History: CR 08–056: cr. Register February 2009 No. 638, eff. 3–1–09.

SPS 390.31 Slides. (1) GENERAL. All slides installed as an appurtenance to a public swimming pool or water attraction shall be designed, manufactured and permanently installed so as to provide a safe and healthy environment for the rider and other occupants of the facility.

Note: For accessibility information, refer to the final accessibility guidelines for recreational facilities, Federal Register, Vol. 67, No. 170, as published Tuesday, September 3, 2002.

(2) DESIGN AND MANUFACTURING. (a) The total water volume of a separate balancing tank serving runout slides shall be a mini-

- mum of 2 times the combined flow rate of the pumps or of a sufficient volume based on velocity and time of the propulsion system and backwash requirements.
- (b) Pool slides, drop slides and waterslides shall be so designed that parts with external surfaces that may come in contact with a person using the slide are assembled, arranged and finished so that they are smooth and continuous with and will not cut, pinch, puncture or cause an abrasion to any person.
- (c) All slide flumes shall be designed and constructed so as each person using the waterslide remains inside the flume path during normal use.
- (d) All curves, turns and tunnels on the path of a flume shall be designed and constructed so as not to present a hazard to any person using the slide under normal use.
- (e) Pool slides, drop slides and waterslides shall be designed to support the intended use.
- (f) On-site constructed towers, stairs, platforms and elevated decks providing access to slides shall conform to chs. SPS 361 and 362.
- (g) 1. Slides installed in facilities without a lifeguard staffing plan shall occupy no more than 10 percent of the pool perimeter.
- 2. Slide structures shall have a maximum individual obstruction width of 20 feet.
- (h) For waterslides and runout slides, all closed curved flumes shall be a minimum of 32 inches in diameter.
- (i) For all other slides listed in Table 390.31–1, the slide terminus shall be designed to not allow riders to cross into the path of another rider.
- **(3)** INSTALLATION. (a) All slide installations shall comply with the parameters as specified in Table 390.31–1.
- (b) Except where a lifeguard staffing plan has been approved by the department of health services, children's slide obstructions shall comply with all of the following requirements:
- 1. The side view of the obstruction, as viewed from any point, shall be less than 50 square feet.
- 2. The square footage of the obstruction shall be measured to a height of 6 feet above the water line.
- Individual obstructions shall have at least a 10-foot horizontal separation.
- 4. No more than 20 percent of the pool basin shall be occupied by obstructions.

Note: See ch. SPS 390 Appendix for further explanation.

Table 390.31–1 Installation Parameters by Slide Type^a

Slide Type	Maximum Slide Height Measured Vertically From the Slide Entrance (in feet)	Slide Terminus Drop to Water Level (in inches)	Water Depth Allowed for Slide Installation (in feet)	Minimum Clear Space In Front of Slide Terminus and Pool Wall (in feet)	Minimum Distance from Slide Flume or Entry to Side Obstructions, unless protected (in feet)	Minimum Separation Distance Between Slides in Same Structure Measured from Side of Sliding Surface, unless protected (in feet)	Maximum Overhang Distance for Deck—mounted Slides (Slide terminus extension into pool) (in feet)
Children's slide	≤ 4 to slide terminus	≤ 6	≤2	≥7.5	<u>≥</u> 4	As per manufacturer's recommendation	N/A
Pool slide	≤ 4 to deck	≤ 6	≤ 2	≥7.5	≥4	As per manufacturer's recommendation	N/A
Pool slide, discharging into water ≤2 feet deep	> 4 and ≤ 6 to deck	≤6	≤ 2	≥ 10	≥5	As per manufacturer's recommendation	2
Pool slide, discharging into water ≤2 feet deep	> 6 to deck			Not permitted.			
Pool slide, installed in water ≥ 3 feet deep	≤ 6	≤ 6	≥3	≥ 15	≥5	≥5	≤2
Pool slide, installed in water ≥ 3 feet deep	> 6	≤6	≥3	≥ 20	≥5	≥5	No maximum
Drop slide, short drop	No limitation	20 to < 30 b	3.5 to 6 b	≥ 15	≥5	≥ 5	No maximum
Drop slide, long drop	No limitation	30 to 60	6 to 12 b	≥ 15	≥5	≥ 5	No maximum
Waterslide ^c	No limitation	≤ 6 or as per manufacturer's recommendation	≥3	≥ 20	≥ 5 ^e	≥ 5	No maximum
Runout slide	No limitation	N/A	N/A	For deceleration area, as per manufacturer's recommendation	≥ 5 ^e	≥3	_

 $N/A = not applicable; \ge = greater than or equal to; \le = less than or equal to.$

- a Slide installation as per manufacturer's requirements if more stringent. For slide types not specifically listed in this table, contact the department.
- b Interpolation would be used for increasing drop and increasing depth proportionally
- Water slides with a drop shall comply with drop slide requirements in this table.
- d No minimum separation distance where slide exit prevents exiting over adjacent slide path
- e Minimum distance may be reduced if slide terminus is designed and installed to restrict patron exit angle.
- **(4)** SLIDE FLUME WATER. (a) Except for waterslides, water for flume lubrication shall be a maximum of 10 percent of the circulation flow.
- (b) The balance tank for runout slide flume lubrication systems shall be at a minimum of 2 times the combined flow rate of the water attraction pump and of a sufficient volume to allow operation through all cycles of filtration operation.

History: CR 08–056: cr. Register February 2009 No. 638, eff. 3–1–09; correction in (2) (f), (i), (3) (a) made under s. 13.92 (4) (b) 7., Stats., Register December 2011 No. 672

Subchapter V — Incorporation of Standards

SPS 390.40 Incorporation of standards by reference. (1) Consent. Pursuant to s. 227.21 (2), Stats., the attorney general has consented to the incorporation by reference of the standards listed in sub. (3).

Note: Copies of the adopted standards are on file in the offices of the department and the Legislative Reference Bureau. Copies of the standards may be purchased through the respective organizations listed in Tables 390.40–1 to 390.40–2.

(2) ALTERNATE STANDARDS. (a) 1. Alternate standards that are equivalent to or more stringent than the standards referenced in this code may be used in lieu of the referenced standards when

approved by the department or if written approval is issued by the department in accordance with par. (b).

- 2. Upon receipt of a fee as specified in ch. SPS 302 and a written request, the department may issue an approval for the use of the alternate standard.
- 3. The department shall review and make a determination on an application for approval within 40 business days of receipt of all forms, fees and documents required to complete the review.
- (b) Determination of approval shall be based on an analysis of the alternate standard and the standard referenced in this code, prepared by a qualified party.
- (c) The department may include specific conditions in issuing an approval, including an expiration date for the approval. Violations of the conditions under which an approval is issued shall constitute a violation of this code.
- (d) If the department determines that the alternate standard is not equivalent to or more stringent than the referenced standard, the request for approval shall be denied in writing.
- (e) The department may revoke an approval for any false statements or misrepresentations of facts on which the approval was

- (f) The department may reexamine an approved alternate standard and issue a revised approval at any time.
- (3) ADOPTION OF STANDARDS. The standards referenced in Tables 390.40-1 to 390.40-2 are hereby incorporated by reference into this chapter.

Note: The tables in this section provide a comprehensive listing of all of the standards adopted by reference in this code. For requirements or limitations in how these standards are to be applied, refer to the code section that requires compliance with

Table 390.40-1

ANSI	American National Standards Institute, Inc. 11 W 42 nd Street New York, New York 10036 Phone: (212) 642–4980 Web: www.ansi.org/public/std info.html
Standard Reference Number	Title
ANSI/NSF 50–2001	Circulation System Components and Related Materials for Swimming Pools, Spas/Hot Tubs

Table 390.40-2

ASME	American Society of Mechanical Engineers 3 Park Avenue New York, New York 10016–5990 Phone: (800) 843–2763 Web: www.asme.org/catalog/
Standard Reference Number	Title
ANSI/ASME A112.19.8–2007	Suction Fittings for Use in Swimming and Wading Pools, Spas and Hot Tubs

History: CR 08-056: cr. Register February 2009 No. 638, eff. 3-1-09; correction in (2) (a) 2., (3) made under s. 13.92 (4) (b) 7., Stats., Register December 2011 No. 672.

Chapter SPS 390

APPENDIX

The material contained in this appendix is for clarification purposes only. The notes, illustrations, etc., are numbered to correspond to the number of the rule as it appears in the text of the code.

A–390.03 (26) Plan submittal and fees. The following is a listing of when the department may waive submittal of pool plans and fees for the reconstruction and alteration of existing pools.

1. A disinfection system equipped with a positive displacement pump is replaced by an approved pass—through (erosion) type system^a or vise versa, the replacement of a gas chlorine system with a positive displacement pump or approved pass—through feeder^a.

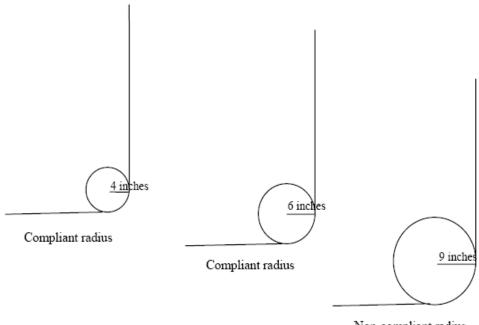
Note: The installation of a gas chlorine system will require plan submittal and a fee.

- 2. A circulation pump is replaced by another pump from a different manufacturer provided that the new pump is the same make and model or equivalent^a.
- 3. A filter is replaced with an approved filter of the same make and model or equivalent^a.
- 4. The replacement of metal piping and fittings with the same size PVC piping and fittings used to repair a small section of the circulation system (less than 10 feet).
- 5. A supplemental disinfecting system^a is installed (e.g., Ozone, Ultraviolet Light, etc.) provided that the halogen residual is maintained as stated in ch. DHS 172 and that there is no decrease in the required water circulation flow rate.
- 6. For the installation of a slide 6–foot or less in height, a slide structural plan review in accordance with ch. SPS 361 is not required. Such slides shall meet the guidelines listed in Table 390.30–1.
- 7. Minor repair of basin or deck.
- ^a All equipment under the scope of NSF 50 must be listed to comply with NSF 50.

A–390.05 (2) Authorized inspection agents. In addition to department staff, the department has authorized representatives to conduct inspections of construction or modification of any public swimming pool or water attraction that require approval under s. SPS 390.04. The cities of Madison, Milwaukee and Racine do inspections for those installations located within their jurisdiction.

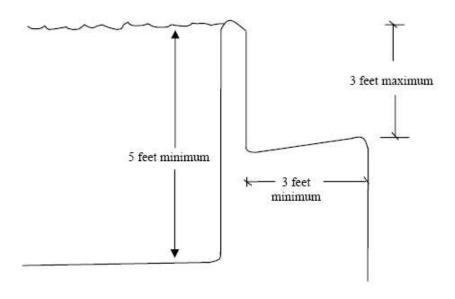
Note: The Department maintains a list on the Division of Industry Services Web page at http://dsps.wi.gov/programs/industry-services that is subject to change.

A-390.11 (8) Measuring the transitional radius between the wall and floor of a basin in less than 5 feet of water.

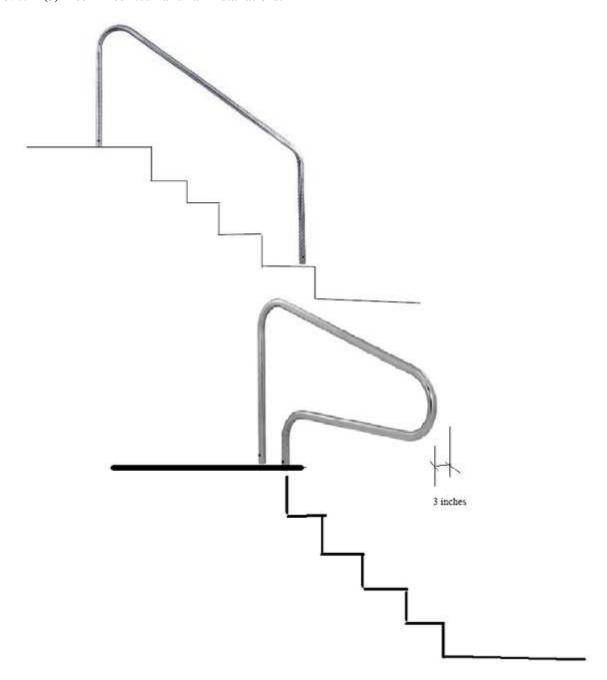


Non-compliant radius

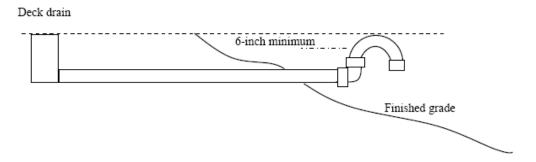
A-390.11 (10) Design of the vanishing edge basin.



A-390.12 (3) Deck-mounted hand-rail installations.

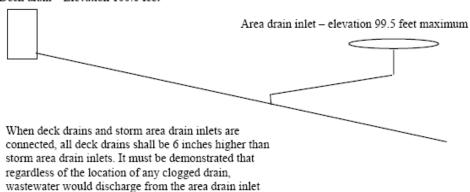


A-390.13 (5) Outdoor pool deck drain storm sewer connection.



Deck drain - Elevation 100.0 feet

before ponding on the deck of the pool.



A-390.14 (1) Turnover rate calculation for water slides.

<u>Imaginary Plunge Pool (IPP)</u> = 6,700 gallons that requires one turnover recirculation.

```
(15 \text{ ft } \text{ X } 20 \text{ ft } \text{ X } 3 \text{ ft} = 900 \text{ cu ft} = 6,700 \text{ gallons})
```

The concept of the imaginary plunge pool is applied to a single waterslide or runout slide that is associated with a pool and uses water from the associated pool for its operation. When more than one waterslide or runout slide is associated with a pool, each additional runout slide or waterslide contributes 4,500 gallons to the imaginary plunge pool quantity of water.

```
(10 \text{ ft } \text{X } 20 \text{ ft } \text{X } 3 \text{ ft} = 600 \text{ cu ft} = 4,500 \text{ gallons})
```

Calculation examples using the IPP concept:

1. Addition of one waterslide or runout slide to a 70,000 gallon pool

```
70,000 \text{ gal pool} = 6,700 \text{ gal 1hr IPP} + 63,300 \text{ gal 6hr pool}
```

 $6,700 \text{ gal} \div 60 \text{ min} = 112 \text{ gpm recirculation}$ $63,300 \text{ gal} \div 360 \text{ min} = 176 \text{ gpm recirculation}$

288 gpm total recirculation requirement

70,000 gal ÷ 288 gpm = 4 hr turnover for addition of one waterslide or runout slide

2. Addition of one waterslide or runout slide to a 170,000 gallon pool

```
170,000 gal pool = 6,700 gal 1hr IPP + 163,300 gal 6hr pool
```

 $6,700 \text{ gal} \div 60 \text{ min} = 112 \text{ gpm recirculation}$ $163,300 \text{ gal} \div 360 \text{ min} = 454 \text{ gpm recirculation}$

566 gpm total recirculation requirement

 $170,000 \text{ gal} \div 566 \text{ gpm} = 5 \text{ hr turnover for addition of one waterslide or runout slide}$

3. Addition of two waterslides or runout slides to a 170,000 gallon pool

```
170,000 gal pool = 11,200 gal 1hr IPP + 158,800 gal 6hr pool
```

 $11,200 \text{ gal} \div 60 \text{ min} = 187 \text{ gpm recirculation}$ $158,800 \text{ gal} \div 360 \text{ min} = 441 \text{ gpm recirculation}$

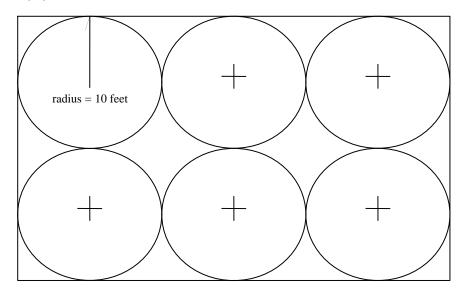
628 gpm total recirculation requirement

 $170,000 \text{ gal} \div 628 \text{ gpm} = 4.5 \text{ hr turnover for addition of one waterslide or runout slide}$

A-390.14 (13) Flows carried by inlets.

Inlet Sizes	Flow Through Inlets (In gallons per minute)					
(In inches)	5fps	10fps	20fps			
3/8	1.72	3.44	6.89			
1/2	3.06	6.12	12.24			
5/8	4.78	9.56	19.13			
3/4	6.88	13.77	27.55			
7/8	9.37	18.74	37.49			
1	12.24	24.48	48.97			
1-1/4	19.12	38.25	76.53			
1-1/2	27.54	55.08	110.19			
2	48.96	97.91	195.91			

A-390.14 (13) Influence of radius illustrated.



A-390.16 (4) Water quality requirements.

Table 382.70–1 (Partial) Plumbing Treatment Standards

Intended Use	Plumbing Treatment Standards ^f
4. Swimming pool makeup water	NR 811 and 812 approved sources
5. Swimming pool fill water	DHS 172 requirements

f For stormwater, the plumbing treatment standards are based on an annual average. Evaluation of research to prove compliance with this table is based on the geometric mean of the data acceptable to the department or an equivalent method.

SAFETY AND PROFESSIONAL SERVICES

A-390.16 (5) Wastewater discharge points and requirements.

SPS 382.33 (9) (k)

- (k) Swimming pools. 1. The backwash and drain wastewater from a swimming pool, wading pool or whirlpool shall discharge in accordance with Table 382.38–1.
 - 2. The discharge from deck drains serving indoor pools shall be directed to the sanitary sewer via an air-gap.
- 3. The discharge from deck drains serving outdoor pools shall be directed to the storm sewer by way of an air–gap or to grade.
 - 4. The requirements for sewer connections as specified in ch. SPS 390 applies to all public swimming pools.

Note: An alternate system approval exists to allow backwash discharge via air break.

Table 382.38–1 (Partial) Allowable Discharge Points by Fixture or Specific Use

	Allowable Discharge Points						
Use or Fixture	POWTS ^a	Municipal Sanitary Sewer	Municipal Storm Sewer	Ground Surface	Combined Sanitary Storm Sewer	Subsurface Dispersal ⁱ	
11. Stormwater, groundwater, fire sprinkler test discharge and clear water	X	Xg	Xc	Xb	X	X	
13. Swimming pool or wading pool – diatomaceous earth filter backwash	X	X			X		
14. Swimming pool or wading pool – drain wastewater	X	Xb	X ^{b,c}	$X^{b,c}$	X ^b	X	
15. Swimming pool or wading pool – sand filter backwash	X	Xb	X ^{b,c}	X ^{b,c}	Xb	X	
18. Whirlpool backwash drain and wastewater	X	X	Xc	$X^{b,c}$	X		

a Allowed when the POWTS is designed to include designated wastewater.

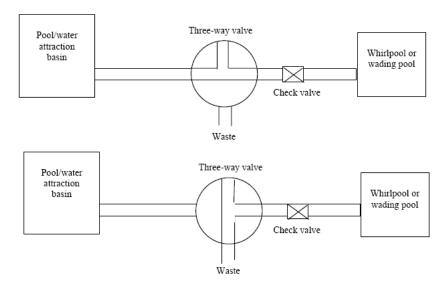
b Unless prohibited by local municipality and when no nuisance is created.

c A discharge permit may be required by the department of natural resources.

g Fifty gallons per day.

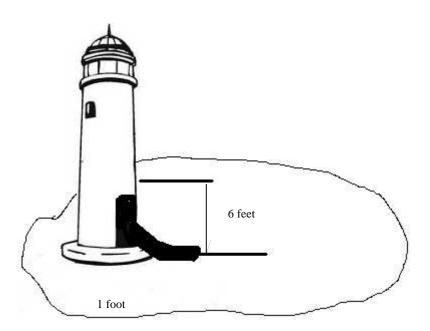
i Subsurface dispersal must comply with s. SPS 382.365.

A-390.20 Filling options for wading pools and whirlpools from other basins using a 3-way valve.



A-390.31 (3) Children's slide obstructions in wading pools.

The square footage of the obstruction between the water level to a height of 6 feet for the obstruction shown is 48 square feet. This obstruction is code compliant without a lifeguard staffing plan.



In the drawing above, the obstructed area between the water level to height of 6 feet is 3 square feet. This obstruction would be permitted in a wading pool without a lifeguard plan.